

# **ANNUAL FINANCIAL STATEMENTS**

# **Blockchain Technologies ETF**

December 31, 2022



#### MANAGEMENT RESPONSIBILITY FOR FINANCIAL REPORTING

The accompanying financial statements have been prepared by Harvest Portfolios Group Inc. in its capacity as Manager of the Fund and approved by the Board of Directors of the Manager. The Fund's Manager is responsible for the information and representation contained in these financial statements.

The Manager maintains appropriate processes to ensure that relevant and reliable financial information is produced. The financial statements have been prepared in accordance with International Financial Reporting Standards and include certain amounts that are based on estimates and judgments made by the Manager. The significant accounting policies, which the Manager believes are appropriate, are described in Note 3 to the financial statements.

PricewaterhouseCoopers LLP is the external auditor of the Fund. They have audited the financial statements in accordance with Canadian generally accepted auditing standards to enable them to express to the unitholders their opinion on the financial statements. Their report is included as an integral part of the financial statements.

On behalf of Harvest Portfolios Group Inc.,

Signed "Michael Kovacs"

Signed "Daniel Lazzer"

Michael Kovacs President and Chief Executive Officer Daniel Lazzer Chief Financial Officer

Oakville, Canada March 15, 2023





# Independent auditor's report

To the Unitholders and Trustee of Blockchain Technologies ETF (the Fund)

## **Our opinion**

In our opinion, the accompanying financial statements present fairly, in all material respects, the financial position of the Fund as at December 31, 2022 and 2021 and its financial performance and its cash flows for the years then ended in accordance with International Financial Reporting Standards as issued by the International Accounting Standards Board (IFRS).

### What we have audited

The Fund's financial statements comprise:

- the statements of financial position as at December 31, 2022 and 2021;
- the statements of comprehensive income (loss) for the years then ended;
- the statements of changes in net assets attributable to holders of redeemable units for the years then ended;
- · the statements of cash flows for the years then ended; and
- the notes to the financial statements, which include significant accounting policies and other explanatory information.

## **Basis for opinion**

We conducted our audit in accordance with Canadian generally accepted auditing standards. Our responsibilities under those standards are further described in the *Auditor's responsibilities for the audit of the financial statements* section of our report.

We believe that the audit evidence we have obtained is sufficient and appropriate to provide a basis for our opinion.

### Independence

We are independent of the Fund in accordance with the ethical requirements that are relevant to our audit of the financial statements in Canada. We have fulfilled our other ethical responsibilities in accordance with these requirements.

## Other information

Management is responsible for the other information. The other information comprises the Management Report of Fund Performance.

PricewaterhouseCoopers LLP PwC Tower, 18 York Street, Suite 2600, Toronto, Ontario, Canada M5J oB2 T: +1 416 863 1133, F: +1 416 365 8215



Our opinion on the financial statements does not cover the other information and we do not express any form of assurance conclusion thereon.

In connection with our audit of the financial statements, our responsibility is to read the other information identified above and, in doing so, consider whether the other information is materially inconsistent with the financial statements or our knowledge obtained in the audit, or otherwise appears to be materially misstated.

If, based on the work we have performed, we conclude that there is a material misstatement of this other information, we are required to report that fact. We have nothing to report in this regard.

# Responsibilities of management and those charged with governance for the financial statements

Management is responsible for the preparation and fair presentation of the financial statements in accordance with IFRS, and for such internal control as management determines is necessary to enable the preparation of financial statements that are free from material misstatement, whether due to fraud or error.

In preparing the financial statements, management is responsible for assessing the Fund's ability to continue as a going concern, disclosing, as applicable, matters related to going concern and using the going concern basis of accounting unless management either intends to liquidate the Fund or to cease operations, or has no realistic alternative but to do so.

Those charged with governance are responsible for overseeing the Fund's financial reporting process.

## Auditor's responsibilities for the audit of the financial statements

Our objectives are to obtain reasonable assurance about whether the financial statements as a whole are free from material misstatement, whether due to fraud or error, and to issue an auditor's report that includes our opinion. Reasonable assurance is a high level of assurance, but is not a guarantee that an audit conducted in accordance with Canadian generally accepted auditing standards will always detect a material misstatement when it exists. Misstatements can arise from fraud or error and are considered material if, individually or in the aggregate, they could reasonably be expected to influence the economic decisions of users taken on the basis of these financial statements.

As part of an audit in accordance with Canadian generally accepted auditing standards, we exercise professional judgment and maintain professional skepticism throughout the audit. We also:

Identify and assess the risks of material misstatement of the financial statements, whether due to
fraud or error, design and perform audit procedures responsive to those risks, and obtain audit
evidence that is sufficient and appropriate to provide a basis for our opinion. The risk of not detecting



a material misstatement resulting from fraud is higher than for one resulting from error, as fraud may involve collusion, forgery, intentional omissions, misrepresentations, or the override of internal control.

- Obtain an understanding of internal control relevant to the audit in order to design audit procedures
  that are appropriate in the circumstances, but not for the purpose of expressing an opinion on the
  effectiveness of the Fund's internal control.
- Evaluate the appropriateness of accounting policies used and the reasonableness of accounting estimates and related disclosures made by management.
- Conclude on the appropriateness of management's use of the going concern basis of accounting and, based on the audit evidence obtained, whether a material uncertainty exists related to events or conditions that may cast significant doubt on the Fund's ability to continue as a going concern. If we conclude that a material uncertainty exists, we are required to draw attention in our auditor's report to the related disclosures in the financial statements or, if such disclosures are inadequate, to modify our opinion. Our conclusions are based on the audit evidence obtained up to the date of our auditor's report. However, future events or conditions may cause the Fund to cease to continue as a going concern.
- Evaluate the overall presentation, structure and content of the financial statements, including the disclosures, and whether the financial statements represent the underlying transactions and events in a manner that achieves fair presentation.

We communicate with those charged with governance regarding, among other matters, the planned scope and timing of the audit and significant audit findings, including any significant deficiencies in internal control that we identify during our audit.

We also provide those charged with governance with a statement that we have complied with relevant ethical requirements regarding independence, and to communicate with them all relationships and other matters that may reasonably be thought to bear on our independence, and where applicable, related safeguards.

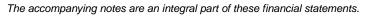
The engagement partner on the audit resulting in this independent auditor's report is Christopher Pitts.

## /s/PricewaterhouseCoopers LLP

Chartered Professional Accountants, Licensed Public Accountants

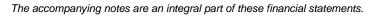
Toronto, Ontario March 15, 2023

STATEMENTS OF FINANCIAL POSITION	, ,		
As at December 31,		2022	2021
Assets			
Current assets			
Investments	\$	17,447,404	\$ 57,191,497
Cash		157,404	93,353
Dividends receivable		7,249	5,460
		17,612,057	57,290,310
Net assets attributable to holders of redeemable units	\$	17,612,057	\$ 57,290,310
Number of redeemable units outstanding (Note 4)		2,080,000	2,550,000
Net assets attributable to holders of redeemable units per unit	\$	8.47	\$ 22.47



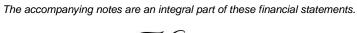


STATEMENTS OF COMPREHENSIVE INCOME (LOSS)		
For the year ended December 31,	2022	2021
Income		
Net gain (loss) on investments		
Dividends	\$ 124,835	\$ 272,944
Net realized gain (loss) on sale of investments	(16,621,318)	12,251,747
Net realized gain (loss) on foreign exchange	4,891	(5,568)
Net change in unrealized appreciation (depreciation) of investments	(17,044,564)	(10,033,461)
Net change in unrealized appreciation (depreciation) of foreign exchange	1,088	305
Net gain (loss) on investments	(33,535,068)	2,485,967
Total income (net)	\$ (33,535,068)	\$ 2,485,967
Expenses (Note 5)		
Management fees	\$ 222,146	\$ 356,478
Withholding taxes	16,630	29,315
Unitholder reporting costs	76,882	52,811
Audit fees	29,720	25,245
Transfer agency fees	8,383	8,572
Custodian fees and bank charges	61,591	53,797
Independent Review Committee fees	1,285	1,494
Filing fees	25,357	19,971
Legal fees	11,779	12,628
Transaction costs (Note 8)	76,333	155,394
Total expenses	530,106	715,705
Expenses absorbed by manager (Note 5)	(134,808)	(52,910)
Total expenses (net)	\$ 395,298	\$ 662,795
Increase (decrease) in net assets attributable to holders of redeemable		
units	\$ (33,930,366)	\$ 1,823,172
Increase (decrease) in net assets attributable to holders of redeemable units per unit (Note 4)	\$ (14.54)	\$ 0.91





STATEMENTS OF CHANGES IN NET ASSETS ATTRIBUTABLE TO HOLDERS OF REDEEMABLE UNITS		
For the year ended December 31,	2022	2021
Net assets attributable to holders of redeemable units beginning of year	\$ 57,290,310	\$ 13,949,505
Increase (decrease) in net assets attributable to holders of redeemable units	\$ (33,930,366)	\$ 1,823,172
Redeemable unit transactions		
Proceeds from issue of redeemable units	3,609,423	62,943,027
Reinvestments of distributions to holders of redeemable units	-	9,765,238
Redemption of redeemable units	(9,357,310)	(21,425,394)
Net redeemable unit transactions	\$ (5,747,887)	\$ 51,282,871
Distributions to holders of redeemable units		
Capital gains	-	(9,765,238)
Total distributions to holders of redeemable units	\$ -	\$ (9,765,238)
Net assets attributable to holders of redeemable units end of year	\$ 17,612,057	\$ 57,290,310



STATEMENTS OF CASH FLOWS				
For the year ended December 31,		2022		2021
Operating activities		()	_	
Increase (decrease) in net assets attributable to holders of redeemable units	\$	(33,930,366)	\$	1,823,172
Add (deduct) items not affecting cash:				
Foreign exchange (gain) loss of cash		628		178
Realized (gain) loss on sale of investments		16,621,318		(12,251,747)
Change in unrealized (appreciation) depreciation of investments		17,044,564		10,033,461
Change in unrealized (appreciation) depreciation of foreign exchange		(1,088)		(305)
Proceeds from sale of investments*		16,591,266		41,915,210
Purchases of investments*		(16,250,550)		(45,734,276)
Net change in non-cash assets and liabilities		(701)		(3,269)
Net cash flow provided by (used in) operating activities	\$	75,071	\$	(4,217,576)
Financing activities				
Net proceeds from redeemable units issued*		13,002		4,286,328
Net redemption of redeemable units*		(23,394)		(23,698)
Net cash flow provided by (used in) financing activities	\$	(10,392)	\$	4,262,630
Net increase (decrease) in cash during the year		64,679		45,054
Foreign exchange gain (loss) on cash		(628)		(178)
Cash, beginning of the year		93,353		48,477
Cash, end of the year	\$	157,404	\$	93,353
Supplemental disclosure of cash flow information				
Dividends received, net of withholding taxes**	\$	106,416	\$	240,055
eveludes applicable trades that were not settled in each (in kind trades)	Ψ	100, 110	Ψ	2 10,000

<sup>\*</sup>excludes applicable trades that were not settled in cash (in-kind trades)
\*\*included in operating activities



SCHEDULE OF	INVESTMENTS			
As at December	er 31, 2022	<b>A</b>	F-:-	0/ -f N-1
Number of Shares	Security	Average Cost (\$)	Fair Value (\$)	% of Net Assets
	EQUITIES			
	Consumer Discretionary			
20,153	Overstock.com, Inc.	1,495,213	528,279	3.0
		1,495,213	528,279	3.0
	Financials			
27,804	Bakkt Holdings, Inc.	286,300	44,800	0.3
19,930	Coinbase Global, Inc., Class A	3,584,464	955,007	5.4
80,321	Galaxy Digital Holdings Ltd.	983,161	310,842	1.8
34,923	Mogo Inc.	150,075	26,192	0.1
25,352	Silvergate Capital Corporation, Class A	2,255,190	597,283	3.4
		7,259,190	1,934,124	11.0
	Industrials			
162,197	Ault Alliance, Inc.	84,603	26,903	0.2
		84,603	26,903	0.2
4.704	Information Technology	202.422	0.47.004	
1,791	Accenture PLC, Class A	680,189	647,091	3.7
10,705	Akamai Technologies, Inc.	1,421,735	1,221,892	6.9
27,182	Argo Blockchain PLC ADR	420,189	39,749	0.2
100,465	BIGG Digital Assets Inc.	94,843	22,605	0.1
32,285	Bit Digital, Inc.	419,347	26,228	0.1
98,460	Bitfarms Ltd.	405,721	55,138	0.3
13,916	Block, Inc.	3,187,876	1,184,048	6.7
38,035	Cleanspark, Inc.	421,143	105,059	0.6
83,529	Conduent Incorporated	601,872	458,048	2.6
107,636	Core Scientific, Inc.	965,575	10,945	0.1
19,645	DocuSign, Inc.	4,449,554	1,474,135	8.4
2,781 9,378	EPAM Systems, Inc. Greenidge Generation Holdings Inc.	1,702,667	1,234,096	7.0
44,393	HIVE Blockchain Technologies Ltd.	135,842 449,474	3,671 86,566	0.5
136,519	Hut 8 Mining Corp.	740,984	158,362	0.9
26,632	Infosys Limited ADR	660,607	649,436	3.7
17,521	Intel Corporation	902,485	627,010	3.6
3,625	International Business Machines Corporation	619,439	691,523	3.9
31,216	Iris Energy Limited	161,206	52,833	0.3
75,288	Marathon Digital Holdings, Inc.	1,924,343	348,635	2.0
1,530	Mastercard Incorporated, Class A	673,102	720,364	4.1
2,163	Microsoft Corporation	726,868	702,361	4.0
113,561	NetCents Technology Inc.	132,801	11,356	0.1
27,417	Nuvei Corporation	2,687,295	943,419	5.4
6,566	Oracle Corporation	636,005	726,698	4.1
11,820	Paysafe Limited	637,910	222,299	1.3
99,235	Riot Blockchain, Inc.	1,941,060	455,495	2.6
,	•	, , , , , , , , , , , , , , , , , , , ,	,	_



SCHEDULE OF	INVESTMENTS (continued)			
As at December of Shares	er 31, 2022 Security	Average Cost (\$)	Fair Value (\$)	% of Net
	EQUITIES (continued)	•		
	Information Technology (continued)			
4,724	SAP SE ADR	680,085	660,034	3.7
11,655	Stronghold Digital Mining, Inc., Class A	34,726	7,561	-
25,160	TeraWulf Inc.	86,597	22,675	0.1
2,491	Visa Inc., Class A	672,939	700,736	4.0
102,011	Voyager Digital Ltd.	1,514,336	1,020	-
105,368	Wipro Limited ADR	804,264	664,834	3.8
8,999	Xunlei Limited ADR	33,582	22,176	0.1
		31,626,661	14,958,098	84.9
	Total investments	40,465,667	17,447,404	99.1
	Other assets less liabilities		164,653	0.9
	Net assets attributable to holders of redeemable units		17,612,057	100.0



#### NOTES TO THE ANNUAL FINANCIAL STATEMENTS

December 31, 2022

#### 1. GENERAL INFORMATION

Blockchain Technologies ETF (the "Fund") is an investment fund established under the laws of the Province of Ontario pursuant to a Declaration of Trust dated January 31, 2018 and as amended and restated, being the inception date. There was no significant activity in the Fund from the date of inception to commencement of operations on February 2, 2018. The address of the Fund's registered office is 610 Chartwell Road, Oakville, Ontario L6J 4A5.

The Fund's investment objective is to replicate, to the extent reasonably possible and before fees and expenses, the performance of the Harvest Blockchain Technologies Index (the "Index"). The Fund invests in equity securities of issuers exposed, directly or indirectly, to the development and implementation of blockchain and distributed ledger technologies. As part of the investment strategy, the Fund will hold the Constituent Securities<sup>1</sup> of the Index in approximately the same proportion as they are reflected in that Index or may hold securities of one or more exchange traded funds that replicate the performance of the applicable Index, or a subset of such Index. The Fund will invest in its own portfolio comprised of various securities and instruments which may include, but are not limited to, equity and equity related securities. If market conditions require, in order to preserve capital, the Fund may seek to invest a substantial portion of its assets in cash and cash equivalent.

#### 2. BASIS OF ACCOUNTING

These financial statements have been prepared in accordance with International Financial Reporting Standards as issued by the International Accounting Standards Board ("IFRS"). These financial statements were authorized for issue by Harvest Portfolios Group Inc. (the "Manager") on March 15, 2023.

#### 3. SUMMARY OF SIGNIFICANT ACCOUNTING POLICIES

#### Financial instruments

The Fund recognizes financial instruments at fair value upon initial recognition, plus transaction costs in the case of financial instruments not measured at fair value through profit or loss ("FVTPL"). Transaction costs on financial assets and liabilities at FVTPL are expensed as incurred. Regular way purchases and sales of financial assets are recognized at their trade date. The Fund's investments and derivative assets and liabilities are measured at FVTPL based on its business model. The Fund's obligation for net assets attributable to holders of redeemable units is presented at the redemption amount. All other financial assets and liabilities are measured at amortized cost. Under this method, financial assets and liabilities reflect the amount required to be received or paid. Carrying values of other financial assets and liabilities at amortized cost approximate their fair values due to the short term to maturity. The Fund's accounting policies for measuring the fair value of its investments and derivatives are identical to those used in measuring its net asset value ("NAV") for transactions with unitholders. As at December 31, 2022 and 2021, there were no differences between the Fund's NAV per security and its net assets per security calculated in accordance with IFRS 9.

## Fair value of investments and derivatives

Investments and derivatives that are traded in an active market are valued at their closing prices through recognized public stock exchanges or through recognized investment dealers on the valuation date. The Fund uses the last traded market price that falls within the bid-ask spread. In circumstances where the last traded price is not within the bid-ask spread, the Manager determines the point within the bid-ask spread that is most representative of fair value based on specific facts and circumstances. Investments held are represented by equities.

Investments and derivatives held that are not traded in an active market are valued using valuation techniques, on such basis and in such a manner established by the Manager. The value of any security for which, in the opinion of the Manager, the published market quotations are not readily available shall be the fair value as determined by the Manager. The fair values of certain securities may be determined using valuation models that are based, in part, on assumptions that are not supported by observable market inputs. These methods and procedures may include, but are not limited to, performing comparisons with prices of comparable or similar securities, obtaining valuation related information from issuers and/or other analytical data relating to the investment and using other available indication of value. These values are independently assessed internally to ensure that they are reasonable. However, because of the inherent uncertainty of valuation, the estimated fair values for the aforementioned securities and interests may be materially different from the values that would be used had a ready market for the security existed. The fair values of such securities are affected by the perceived credit risks of the issuer, predictability of cash flows and length of time to maturity.

ARVEST

\_

<sup>&</sup>lt;sup>1</sup> As defined in the Fund's prospectus dated November 1, 2022.

#### Classification of redeemable units

Under IFRS, IAS 32 Financial Instruments – Presentation requires that units or shares of an entity which include a contractual obligation for the issuer to repurchase or redeem them for cash or another financial asset be classified as a financial liability unless certain criteria are met. The Fund's units include different redemption rights and in some instances are at 95% of market value of the units on the exchange. As a result, the Fund's units contain multiple contractual obligations and are presented as financial liabilities as they do not meet the criteria for classification as equity.

#### Cach

Cash is comprised of cash on deposit.

### Investment transactions and income recognition

Net realized gain (loss) on sale of investments and net change in unrealized appreciation (depreciation) of investments are determined on an average cost basis. Dividend income is accounted for on the ex-dividend date. The cost of investments is determined using the average cost method.

### Foreign currency translation

The Fund's subscriptions and redemptions are predominately denominated in Canadian dollars which is also the Fund's functional and presentation currency. Purchases and sales of investments denominated in foreign currencies and foreign currency dividend and interest income are translated into Canadian dollars at the rate of exchange prevailing at the time of the transactions. Realized and unrealized foreign currency gains or (losses) on investments are included in the Statements of Comprehensive Income (Loss) in "Net realized gain (loss) on sale of investments" and "Net change in unrealized appreciation (depreciation) of investments", respectively. Realized and unrealized foreign currency gains or losses on assets and liabilities, other than investments, denominated in foreign currencies are included in the Statements of Comprehensive Income (Loss) in "Net realized gain (loss) on foreign exchange" and "Net change in unrealized appreciation (depreciation) of foreign exchange", respectively. Foreign currency assets and liabilities in the Statements of Financial Position are translated into Canadian dollars on the statement date.

#### Redeemable units valuation

The NAV on a particular date will be equal to the aggregate value of the assets of the Fund less the aggregate value of the liabilities of the Fund, expressed in Canadian dollars at the applicable exchange rate on such date. The NAV and NAV per unit will be calculated on any day on which the Toronto Stock Exchange ("TSX") is open for trading.

#### Increase (decrease) in net assets attributable to holders of redeemable units per unit

"Increase (decrease) in net assets attributable to holders of redeemable units per unit" in the Statements of Comprehensive Income (Loss) represents the increase (decrease) in net assets attributable to holders of redeemable units, divided by the weighted average units outstanding for the financial period.

### Critical accounting estimates and judgments

The preparation of financial statements requires management to use judgment in applying its accounting policies and to make estimates and assumptions about the future. The following discusses the most significant accounting judgments and estimates that the Fund has made in preparing the financial statements:

a) Fair value measurement of derivatives and securities not quoted in an active market

The Fund may hold financial instruments that are not quoted in active markets, including derivatives. Fair values of such instruments are determined using valuation techniques and may be determined using reputable pricing sources (such as pricing agencies) or indicative prices from market makers. Broker quotes as obtained from the pricing sources may be indicative and not executable or binding. Refer to Note 7 for further information about the fair value measurement of the Fund's financial instruments.

b) Classification and measurement of investments and derivatives under IFRS 9

In classifying and measuring financial instruments held by the Fund, the Manager is required to make significant judgments about the business model in which the portfolio of investments and derivatives is held. The Manager has determined that the Fund's business model is one in which its portfolio is managed and performance evaluated on a fair value basis under IFRS 9.

## 4. REDEEMABLE UNITS

The authorized capital of the Fund consists of an unlimited number of transferable units of one class representing an equal, undivided interest in the net assets of the Fund. Except as provided in the Declaration of Trust, all units have equal rights and privileges. Each unit is entitled to one vote at all meetings of unitholders and is entitled to participate equally in any and all distributions made by the Fund. The units trade on the TSX under the symbol HBLK. As at December 31, 2022, the closing price of the units was \$8.42 per unit (December 31, 2021 - \$22.50 per unit).



### **Subscriptions and Redemptions**

On any trading day, a designated broker or underwriter may place a subscription or redemption order for an integral multiple of the prescribed number of units of the ETF. A trading day is each day on which the TSX is opened for business.

If the subscription or redemption order is accepted, the ETF will issue or redeem units to/from the designated broker or underwriter generally by the second trading day after the date on which the subscription or redemption order is accepted. For each prescribed number of units issued or redeemed, a designated broker or underwriter must deliver or receive payment consisting of:

- (a) A basket of applicable securities and cash in an amount sufficient so that the value of the securities, and the cash received is equal to the NAV of the units issued or redeemed; or
- (b) Cash in the amount equal to the NAV of the units issued or redeemed.

On any trading day, unitholders may redeem units for cash or exchange units for baskets of securities and cash. Units redeemed for cash may be redeemed at a redemption price per unit equal to 95% of the closing price for the units on the TSX on the effective day of the redemption, subject to a maximum redemption price per unit equal to NAV. Units exchanged for baskets of securities will be exchanged at a price equal to the NAV of the units on the effective date of the exchange request, payable by delivery of baskets of securities and cash. The units will be redeemed in the exchange.

The following units were issued and/or redeemed during the year:

	Units outstanding
Total outstanding as at January 1, 2021	880,000
Redeemable units issued	2,570,000
Redeemable units redeemed	(900,000)
Total outstanding as at December 31, 2021	2,550,000
Redeemable units issued	320,000
Redeemable units redeemed	(790,000)
Total outstanding as at December 31, 2022	2,080,000

The weighted average number of units outstanding during the year ended December 31, 2022 was 2,333,644 units (2021 – 2,007,699).

### **Distributions**

The Fund is required to pay distributions in an amount not less than the amount necessary to ensure the Fund will not be liable for income taxes on realized capital gains, dividends and interest. A distribution, if any, will be paid at the end of the year and may be paid either in cash or in the form of reinvested units that are subsequently consolidated. If paid in the form of reinvested units there is no impact on NAV per unit, however such reinvested distributions increase the cost base of units held. The Fund paid no reinvested distribution to unitholders for the year ended December 31, 2022 (2021 - \$9,765,238).

### 5. RELATED PARTY TRANSACTIONS AND OTHER EXPENSES

## Management fees

The Manager is responsible for managing the Fund's overall business and operations and provides key management personnel to the Fund. The Manager is entitled to a fee of 0.65% of the average daily NAV, plus applicable taxes, per annum of the Fund.

### Operating expenses

The Fund is responsible for operating expenses relating to the carrying on of its business, including custodial services, interest, taxes, legal, audit fees, transfer agency services relating to the issue and redemption of units, and the cost of financial and other reports, costs and expenses for the Fund's Independent Review Committee ("IRC"), including fees and expenses of the IRC members and compliance with applicable laws, regulations and policies. The Manager pays for such expenses on behalf of the Fund, except for certain expenses such as interest, and is then reimbursed by the Fund.

#### Other expenses

The Manager will be reimbursed by the Fund for all reasonable costs, expenses and liabilities incurred by the Manager for performance of services on behalf of the Fund in connection with the discharge by the Manager of its duties hereunder. Such costs and expenses may include, without limitation: mailing and printing expenses for reports to unitholders and other unitholder communications; a reasonable allocation of salaries and benefits; and other administrative expenses and costs incurred in connection with the Fund's continuous public offering and other obligations. These expenses are allocated by the



Manager on a reasonable basis, across all the Harvest Portfolios Group Inc. funds, and series of each applicable fund. These expenses for the year ended December 31, 2022 were \$11,639 (2021 - \$21,803) and are included in the unitholder reporting costs on the Statements of Comprehensive Income (Loss).

#### Waivers and absorptions

At its sole discretion, the Manager may waive management fees or absorb expenses of the Fund. There were no management fee waivers for the year ended December 31, 2022 or 2021. The Manager absorbed \$134,808 of expenses of the Fund for the year ended December 31, 2022 (2021 - \$52,910). The Manager may cease doing so at any time without notice to unitholders.

#### 6. FINANCIAL RISK MANAGEMENT

Investment activities of the Fund expose it to a variety of financial risks: credit risk, liquidity risk and market risk (including interest rate risk, other price risk and currency risk). The Manager seeks to minimize these risks by employing experienced portfolio managers that will manage the security portfolios of the Fund on a daily basis according to market events and the investment objectives of the Fund. To assist in managing risk, the Manager also maintains a governance structure that oversees the Fund's investment activities and monitors compliance with the Fund's stated investment strategy and securities regulations.

## Other price risk

Other price risk is the risk that the fair value or future cash flows of a financial instrument will fluctuate because of changes in market prices. The value of securities in the Fund's portfolio may be affected by the stock market conditions rather than each company's performance. Developments in the market are affected by general economic and financial conditions. Political, social and environmental factors can also affect the value of any investment. The spread of the coronavirus ("COVID-19") over the last couple of years has had a significant impact on the global economy. Although COVID-19 continues to exist, most countries have largely lifted COVID-19 related restrictions and the world has returned to a more normal level of activity. The lasting impact of COVID-19 has been significant supply chain issues which have begun to subside however persist in some industries, and a significant rise in inflation. Inflationary pressures have been exacerbated by the war in Ukraine and continue to impact global commodity supplies and costs. Central banks globally have quickly raised interest rates to address inflation although increasing the likelihood for a global recession. The above factors continue to impact global economies and financial markets, and uncertainty of the impact on financial performance of the Fund's investments persists. The Fund's future investment results may be materially adversely affected as a result.

As at December 31, 2022, 99.1% (December 31, 2021 - 99.8%) of the Fund's net assets attributable to holders of redeemable units were traded on public stock exchanges. If equity prices on these exchanges had increased or decreased by 5%, as at year end, with all other factors remaining constant, net assets attributable to holders of redeemable units would have increased or decreased by approximately \$872,370 (December 31, 2021 - \$2,859,575).

In practice, the actual trading results may differ, and the difference could be material.

#### **Currency risk**

Currency risk is the risk that the value of investments denominated in currencies other than the functional currency of the Fund will fluctuate as a result of changes in foreign exchange rates. When a Fund buys an investment priced in a foreign currency and the exchange rate between the Canadian dollar and the foreign currency changes unfavorably, it could reduce the value of the Fund's investment.

The table below summarizes the Fund's net exposure to currency risk. Amounts shown are based on the carrying value of monetary and non-monetary net assets (including derivatives and the underlying principal (notional) amount of forward currency contracts, if any).

As at December 31, 2022		
Currency	Currency exposure*	As a % of net assets
U.S. Dollar	\$15,890,171	90.2

<sup>\*</sup>Amounts are in Canadian dollars

As at December 31, 2021		
Currency	Currency exposure*	As a % of net assets
U.S. Dollar	\$48,474,093	84.6

<sup>\*</sup>Amounts are in Canadian dollars



The non-monetary currency exposure was \$15,831,904 (December 31, 2021 - \$48,383,878) and the monetary currency exposure was \$58,267 (December 31, 2021 - \$90,215).

As at December 31, 2022, if the Canadian dollar had strengthened or weakened by 5% in relation to all foreign currencies, with all other variables held constant, the Fund's net assets attributable to holders of redeemable units would have decreased or increased, respectively, by approximately \$794,509 (December 31, 2021 - \$2,423,705) or 4.5% (December 31, 2021 - 4.2%) based on the net currency exposure. In practice, the actual results may differ from this sensitivity analysis and the difference could be material.

#### Interest rate risk

Interest rate risk arises from the possibility that changes in interest rates will affect future cash flows or fair value of financial instruments. Interest rate risk arises when the Fund invests in interest-bearing financial instruments. As at December 31, 2022 and 2021, the Fund did not hold any bonds or money market instruments; therefore, the Fund had no significant exposure to interest rate risk.

### Liquidity risk

Liquidity risk is defined as the risk that a fund may not be able to settle or meet its obligations on time or at a reasonable price. The Fund is exposed to redemption of units as described in Note 4. Since the settlement of redemptions is primarily by delivery of securities, the Fund is not exposed to any significant liquidity risk. Therefore, in order to maintain sufficient liquidity, the Fund primarily invests in securities that are actively traded in public markets and can be readily disposed of to raise liquidity. In addition, the Fund retains sufficient cash and cash equivalent positions to maintain liquidity.

As at December 31, 2022 and 2021, all the Fund's financial liabilities have maturities of less than three months.

#### Credit risk

Credit risk is the risk that a counterparty to a financial instrument will fail to discharge an obligation or commitment that it has entered into with the Fund.

All transactions executed by the Fund in listed securities are settled/paid for upon delivery using approved brokers. The risk of default is considered minimal, as delivery of securities sold is only made once the broker has received payment. Payment is made on a purchase once the securities have been received by the broker. The trade will fail if either party fails to meet its obligation.

As at December 31, 2022 and 2021, the Fund did not have significant credit risk exposure. All cash held by the fund is held with a reputable and regulated financial institution.

#### Fair value of financial instruments

The Fund classifies fair value measurements within a hierarchy which gives the highest priority to unadjusted quoted prices in active markets for identical assets or liabilities (Level 1) and the lowest priority to unobservable inputs (Level 3). The three levels of the fair value hierarchy are:

Level 1: Quoted prices (unadjusted) in active markets for identical assets or liabilities that the entity can access at the measurement date;

Level 2: Inputs other than quoted prices included within Level 1 that are observable for the asset or liability, either directly (i.e. as prices) or indirectly (i.e. derived from prices); and

Level 3: Inputs for the asset or liability that are not based on observable market data.

The table below summarizes the fair value of the Fund's financial instruments using the following fair value hierarchy:

Transfers between levels of the fair value hierarchy are deemed to have occurred at the beginning of the reporting period.

Securities classification:

Investments at fair value as at December 31, 2022					
	Level 1 (\$)	Level 2 (\$)	Level 3 (\$)	Totals (\$)	
Financial Assets					
Equities					
Common Stock	15,398,800	-	12,376	15,411,176	
ADR	2,036,228	-	-	2,036,228	
Total Financial Assets	17,435,028	-	12,376	17,447,404	



Investments at fair value as at December 31, 2021						
	Level 1 (\$)	Level 2 (\$)	Level 3 (\$)	Totals (\$)		
Financial Assets						
Equities						
Common Stock	52,917,701	-	39,179	52,956,880		
ADR	4,234,617	-	-	4,234,617		
Total Financial Assets	57,152,318	-	39,179	57,191,497		

There were two Level 3 securities held by the Fund during the year ended December 31, 2022 and there were no significant transfers between Level 1 and Level 2. On May 6, 2021, shares of NetCents Technology Inc. (NC) were halted on the Canadian Stock Exchange because the issuer had failed to file its financial statements with the regulator for the third quarter. At that time, NC was valued at its last traded price of \$0.69 per share and represented 0.2% of the NAV of the Fund. As at December 31, 2022 NC has not resumed trading since it was first halted in 2021, therefore an 85% discount to the last traded price has been applied and NC is valued at \$0.10 per share (2021 - \$0.345 per share). On July 5, 2022, trading was halted in Voyager Digital Ltd. (VOYG) because the company filed for Chapter 11 bankruptcy. A fair value discount was applied at the time of the halt and VOYG was fair valued at \$0.01 per share. At that time, VOYG represented 0.14% of the NAV of the Fund at its last traded price of \$0.3355 per share. As at December 31, 2022 VOYG has not resumed trading since it was first halted in July 2022, therefore a discount to the last traded price has been applied and NC is valued at \$0.01 per share.

The following is a reconciliation of investments in which unobservable inputs (Level 3) were used in determining value:

	December 31, 2022	December 31, 2021
	Amount (\$)	Amount (\$)
Opening balance	39,179	-
Purchases	-	-
Sales	-	-
Net realized gain (loss)	-	-
Net change in unrealized appreciation (depreciation)	(59,819)	(39,178)
Transfers to Level 3	33,016	78,357
Closing balance	12,376	39,179

The value of the equities is based on quoted prices, except as noted above.

#### **Concentration Risk**

Concentration risk arises as a result of the concentration of exposures within the same category, whether it is geographical location, product type, industry, sector or counterparty type. The following is a summary of the Fund's concentration risk by country, Index segment and industry in which the companies held in the portfolio operate.



### Geography:

As at	December 31, 2022	December 31, 2021
	% of net assets	% of net assets
United States	80.1	78.2
India	7.5	4.2
Canada	7.4	13.3
Germany	3.7	1.9
Cash and other assets and liabilities	0.9	0.2
China	0.2	1.5
United Kingdom	0.2	0.6
Hong Kong	-	0.1
Total	100.0	100.0

## Index Segment:

As at	December 31, 2022	December 31, 2021
	% of net assets	% of net assets
Emerging Blockchain	60.5	79.8
Large Cap Blockchain	38.6	20.0
Cash and other assets and liabilities	0.9	0.2
Total	100.0	100.0

## Market Segment:

As at	December 31, 2022	December 31, 2021
	% of net assets	% of net assets
Information Technology	84.9	80.9
Financials	11.0	15.7
Consumer Discretionary	3.0	2.8
Cash and other assets and liabilities	0.9	0.2
Industrials	0.2	0.4
Total	100.0	100.0

#### 7. TAXATION

The Fund qualifies as a mutual fund trust under the Income Tax Act (Canada). For tax purposes, the Fund has a December 15 year end. All the Fund's net income for tax purposes and sufficient net capital gains realized in any period are required to be distributed to unitholders such that no income tax is payable by the Fund. As a result, the Fund does not record income taxes. Since the Fund does not record income taxes, the tax benefit of capital and non-capital losses has not been reflected in the Statements of Financial Position as a deferred income tax asset. Capital losses may be carried forward indefinitely to reduce future realized capital gains. Non-capital losses may be carried forward for 20 years and applied against future taxable income.

As at the last taxation year end, the Fund had \$10,949,548 of capital losses, which can be carried forward indefinitely and applied against future capital gains. Non-capital losses are available to offset against income in future years and have been carried forward as follows:

Year of Expiry Amount (\$) 2042 264,800



The Fund may incur withholding taxes imposed by certain countries on investment income and capital gains. Such income and gains are recorded on a gross basis and the related withholding taxes are shown as a separate expense in the Statements of Comprehensive Income (Loss).

As the Manager is a resident of Ontario, the expenses paid by the Fund generally include HST of 13%. HST is calculated using the residency of unitholders in the Fund as at specific times, rather than the physical location of the Manager. A blended rate refund is filed with the Canada Revenue Agency on behalf of the Fund, in arrears, using each province's HST rate or GST rate in the case of non-participating provinces.

## 8. SOFT DOLLAR COMMISSIONS

Brokerage commissions paid to certain brokers may, in addition to paying for the cost of brokerage services in respect of security transactions, also provide for the cost of investment research services provided to the investment manager. The value of such research services included in commissions paid to brokers for the year ended December 31, 2022 and 2021 amounted to \$nil.





# **Head Office**

610 Chartwell Road, Suite 204 Oakville, Ontario L6J 4A5 Phone Number: 416.649.4541

Toll Free: 866.998.8298 Fax Number: 416.649.4542

Email: info@harvestportfolios.com

# CAUTION REGARDING FORWARD-LOOKING STATEMENTS

This document may contain forward-looking statements relating to anticipated future events, results, circumstances, performance or expectations that are not historical facts but instead represent our beliefs regarding future events. By their nature, forward-looking statements require us to make assumptions and are subject to inherent risks and uncertainties. There is significant risk that predictions and other forward-looking statements will not prove to be accurate. We caution readers of this document not to place undue reliance on our forward-looking statements as a number of factors could cause actual future results, conditions, actions or events to differ materially from the targets, expectations, estimates or intentions expressed or implied in the forward-looking statements. Actual results may differ materially from management expectations as projected in such forward-looking statements for a variety of reasons, including but not limited to market and general economic conditions, interest rates, regulatory and statutory developments, the effects of competition in the geographic and business areas in which the Fund may invest and the risks detailed from time to time in the Fund's prospectus or offering memorandum. We caution that the foregoing list of factors is not exhaustive and that when relying on forward-looking statements to make decisions with respect to investing in the Fund, investors and others should carefully consider these factors, as well as other uncertainties and potential events, and the inherent uncertainty of forward-looking statements. Due to the potential impact of these factors, the Fund does not undertake, and specifically disclaims, any intention or obligation to update or revise any forward-looking statements, whether as a result of new information, future events or otherwise, unless required by applicable law.

