# Harvest Banks & Buildings Income Fund



# Investment Highlights

- · Companies comprising primarily banks, other financials and real estate
- · Active weighting between financials and hard assets
- Long term equity exposure
- Attractive monthly Income, \$0.07 per unit







### World Class Portfolio of Financials and Real Estate, as at April 30, 2018



















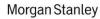






















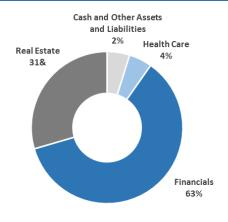


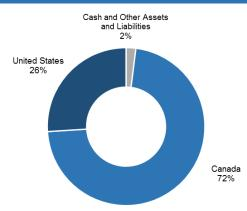
#### Performance

As at April 30, 2018	3 Month	6 Month	1 Year	2 Year	3 Year	4 Year	5 Year	6 Year	8 Year	SI
Series A HRV100	-4.03%	-0.37%	2.46%	9.55%	6.45%	6.97%	7.77%	8.30%	-	9.93%
Series D HRV102	-3.78%	0.18%	3.62%	10.80%	7.74%	-	-	-	-	7.80%
Series F HRV101	-3.72%	0.32%	3.90%	11.10%	8.12%	8.70%	9.50%	9.98%	-	11.62%
*Series R HRV111	-3.82%	0.10%	3.43%	10.60%	7.40%	7.88%	8.68%	9.11%	8.76%	9.96%

## Portfolio Allocation

## Geographic Allocation





Commissions, trailing commissions, management fees and expenses all may be associated with mutual fund investments. Please read the prospectus before investing. \*The Fund was originally launched as a TSX-listed closed-end fund on October 23, 2009, and converted into an open-end mutual fund on October 18, 2011. In connection with the conversion of the Fund into an open-end mutual fund, the Fund ceased using leverage in order to achieve its investment objectives. If these changes had been in effect when the Fund was created, the performance would have been lower. Indicated rates of return are the historical annual compounded total returns including changes in unit value and reinvestment of all distributions and do not take into account sales, redemption, distribution or pointoal charges, or income tax payable by any securityholder that would have reduced returns. Mutual funds are not guaranteed, their values change frequently and past performance may not be repeated. 100% of distributions are reinvested in the Fund unless you ask to receive your distributions in cash. If the Fund earns less than the amount distributed, the difference is a return of capital.

1.866.998.8298 harvestportfolios.com