

ANNUAL FINANCIAL STATEMENTS

Harvest US Bank Leaders Income ETF

December 31, 2020





MANAGEMENT RESPONSIBILITY FOR FINANCIAL REPORTING

The accompanying financial statements have been prepared by Harvest Portfolios Group Inc. in its capacity as Manager of the Fund and approved by the Board of Directors of the Manager. The Fund's Manager is responsible for the information and representation contained in these financial statements.

The Manager maintains appropriate processes to ensure that relevant and reliable financial information is produced. The financial statements have been prepared in accordance with International Financial Reporting Standards and include certain amounts that are based on estimates and judgments made by the Manager. The significant accounting policies, which the Manager believes are appropriate, are described in Note 3 to the financial statements.

PricewaterhouseCoopers LLP is the external auditor of the Fund. They have audited the financial statements in accordance with Canadian generally accepted auditing standards to enable them to express to the unitholders their opinion on the financial statements. Their report is included as an integral part of the financial statements.

On behalf of Harvest Portfolios Group Inc.,

Signed "Michael Kovacs"

Signed "Daniel Lazzer"

Michael Kovacs President and Chief Executive Officer Daniel Lazzer Chief Financial Officer

Oakville, Canada March 12, 2021





Independent auditor's report

To the Unitholders and Trustee of Harvest US Bank Leaders Income ETF (the Fund)

Our opinion

In our opinion, the accompanying financial statements present fairly, in all material respects, the financial position of the Fund as at December 31, 2020 and 2019 and its financial performance and its cash flows for the years then ended in accordance with International Financial Reporting Standards, as issued by the International Accounting Standards Board (IFRS).

What we have audited

The Fund's financial statements comprise:

- the statements of financial position as at December 31, 2020 and 2019;
- the statements of comprehensive income (loss) for the years then ended;
- the statements of changes in net assets attributable to holders of redeemable units for the years then ended;
- the statements of cash flows for the years then ended; and
- the notes to the financial statements, which include significant accounting policies and other explanatory information.

Basis for opinion

We conducted our audit in accordance with Canadian generally accepted auditing standards. Our responsibilities under those standards are further described in the *Auditor's responsibilities for the audit of the financial statements* section of our report.

We believe that the audit evidence we have obtained is sufficient and appropriate to provide a basis for our opinion.

Independence

We are independent of the Fund in accordance with the ethical requirements that are relevant to our audit of the financial statements in Canada. We have fulfilled our other ethical responsibilities in accordance with these requirements.

Other information

Management is responsible for the other information. The other information comprises the Management Report of Fund Performance.



Our opinion on the financial statements does not cover the other information and we do not express any form of assurance conclusion thereon.

In connection with our audit of the financial statements, our responsibility is to read the other information identified above and, in doing so, consider whether the other information is materially inconsistent with the financial statements or our knowledge obtained in the audit, or otherwise appears to be materially misstated.

If, based on the work we have performed, we conclude that there is a material misstatement of this other information, we are required to report that fact. We have nothing to report in this regard.

Responsibilities of management and those charged with governance for the financial statements

Management is responsible for the preparation and fair presentation of the financial statements in accordance with IFRS, and for such internal control as management determines is necessary to enable the preparation of financial statements that are free from material misstatement, whether due to fraud or error.

In preparing the financial statements, management is responsible for assessing the Fund's ability to continue as a going concern, disclosing, as applicable, matters related to going concern and using the going concern basis of accounting unless management either intends to liquidate the Fund or to cease operations, or has no realistic alternative but to do so.

Those charged with governance are responsible for overseeing the Fund's financial reporting process.

Auditor's responsibilities for the audit of the financial statements

Our objectives are to obtain reasonable assurance about whether the financial statements as a whole are free from material misstatement, whether due to fraud or error, and to issue an auditor's report that includes our opinion. Reasonable assurance is a high level of assurance, but is not a guarantee that an audit conducted in accordance with Canadian generally accepted auditing standards will always detect a material misstatement when it exists. Misstatements can arise from fraud or error and are considered material if, individually or in the aggregate, they could reasonably be expected to influence the economic decisions of users taken on the basis of these financial statements.

As part of an audit in accordance with Canadian generally accepted auditing standards, we exercise professional judgment and maintain professional skepticism throughout the audit. We also:

• Identify and assess the risks of material misstatement of the financial statements, whether due to fraud or error, design and perform audit procedures responsive to those risks, and obtain audit evidence that is sufficient and appropriate to provide a basis for our opinion. The risk of not detecting a material misstatement resulting from fraud is higher than for one resulting from error,



as fraud may involve collusion, forgery, intentional omissions, misrepresentations, or the override of internal control.

- Obtain an understanding of internal control relevant to the audit in order to design audit
 procedures that are appropriate in the circumstances, but not for the purpose of expressing an
 opinion on the effectiveness of the Fund's internal control.
- Evaluate the appropriateness of accounting policies used and the reasonableness of accounting estimates and related disclosures made by management.
- Conclude on the appropriateness of management's use of the going concern basis of accounting and, based on the audit evidence obtained, whether a material uncertainty exists related to events or conditions that may cast significant doubt on the Fund's ability to continue as a going concern. If we conclude that a material uncertainty exists, we are required to draw attention in our auditor's report to the related disclosures in the financial statements or, if such disclosures are inadequate, to modify our opinion. Our conclusions are based on the audit evidence obtained up to the date of our auditor's report. However, future events or conditions may cause the Fund to cease to continue as a going concern.
- Evaluate the overall presentation, structure and content of the financial statements, including the disclosures, and whether the financial statements represent the underlying transactions and events in a manner that achieves fair presentation.

We communicate with those charged with governance regarding, among other matters, the planned scope and timing of the audit and significant audit findings, including any significant deficiencies in internal control that we identify during our audit.

We also provide those charged with governance with a statement that we have complied with relevant ethical requirements regarding independence, and to communicate with them all relationships and other matters that may reasonably be thought to bear on our independence, and where applicable, related safeguards.

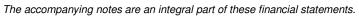
The engagement partner on the audit resulting in this independent auditor's report is Christopher Pitts.

/s/PricewaterhouseCoopers LLP

Chartered Professional Accountants, Licensed Public Accountants

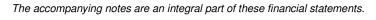
Toronto, Ontario March 12, 2021

Cash Dividends receivable Subscriptions receivable Unrealized appreciation on foreign currency forward contracts (Note 6) 19, Liabilities Current liabilities Payable for investments purchased Distributions payable (Note 4) Payable for option contracts written Net assets attributable to holders of redeemable units Series A \$ 15, Series U (CAD)	2020 ,209,309 \$ 590,655 31,313 351,243 24,791 ,207,311 647,850 106,072 65,965 819,887 ,387,424 \$	75,074 11,974 - 30,279 5,696,877 - 27,539 16,120 43,659
Assets Current assets Investments \$ 18, Cash Dividends receivable Subscriptions receivable Unrealized appreciation on foreign currency forward contracts (Note 6) Liabilities Current liabilities Payable for investments purchased Distributions payable (Note 4) Payable for option contracts written Net assets attributable to holders of redeemable units Series A \$ 15, Series U (CAD)	,209,309 \$,590,655 31,313 351,243 24,791 ,207,311 647,850 106,072 65,965 819,887	5,579,550 75,074 11,974 - 30,279 5,696,877 - 27,539 16,120 43,659
Assets Current assets Investments \$ 18, Cash Dividends receivable Subscriptions receivable Unrealized appreciation on foreign currency forward contracts (Note 6) Liabilities Current liabilities Payable for investments purchased Distributions payable (Note 4) Payable for option contracts written Net assets attributable to holders of redeemable units Series A \$ 15, Series U (CAD)	,209,309 \$,590,655 31,313 351,243 24,791 ,207,311 647,850 106,072 65,965 819,887	5,579,550 75,074 11,974 - 30,279 5,696,877 - 27,539 16,120 43,659
Assets Current assets Investments \$ 18, Cash Dividends receivable Subscriptions receivable Unrealized appreciation on foreign currency forward contracts (Note 6) Liabilities Current liabilities Payable for investments purchased Distributions payable (Note 4) Payable for option contracts written Net assets attributable to holders of redeemable units Series A \$ 15, Series U (CAD)	,209,309 \$,590,655 31,313 351,243 24,791 ,207,311 647,850 106,072 65,965 819,887	5,579,550 75,074 11,974 - 30,279 5,696,877 - 27,539 16,120 43,659
Current assets Investments \$ 18, Cash Dividends receivable Subscriptions receivable Unrealized appreciation on foreign currency forward contracts (Note 6) Liabilities Current liabilities Payable for investments purchased Distributions payable (Note 4) Payable for option contracts written Net assets attributable to holders of redeemable units Series A \$ 15, Series U (CAD)	590,655 31,313 351,243 24,791 207,311 647,850 106,072 65,965 819,887	75,074 11,974 - 30,279 5,696,877 - 27,539 16,120 43,659
Investments \$ 18, Cash Dividends receivable Subscriptions receivable Unrealized appreciation on foreign currency forward contracts (Note 6) Liabilities Current liabilities Payable for investments purchased Distributions payable (Note 4) Payable for option contracts written Net assets attributable to holders of redeemable units Series A \$ 15, Series U (CAD)	590,655 31,313 351,243 24,791 207,311 647,850 106,072 65,965 819,887	75,074 11,974 - 30,279 5,696,877 - 27,539 16,120 43,659
Cash Dividends receivable Subscriptions receivable Unrealized appreciation on foreign currency forward contracts (Note 6) 19, Liabilities Current liabilities Payable for investments purchased Distributions payable (Note 4) Payable for option contracts written Net assets attributable to holders of redeemable units Series A \$ 15, Series U (CAD)	590,655 31,313 351,243 24,791 207,311 647,850 106,072 65,965 819,887	75,074 11,974 - 30,279 5,696,877 - 27,539 16,120 43,659
Dividends receivable Subscriptions receivable Unrealized appreciation on foreign currency forward contracts (Note 6) 19, Liabilities Current liabilities Payable for investments purchased Distributions payable (Note 4) Payable for option contracts written Net assets attributable to holders of redeemable units \$ 18, Net assets attributable to holders of redeemable units Series A \$ 15, Series U (CAD)	31,313 351,243 24,791 ,207,311 647,850 106,072 65,965 819,887	11,974 - 30,279 5,696,877 - 27,539 16,120 43,659
Subscriptions receivable Unrealized appreciation on foreign currency forward contracts (Note 6) 19, Liabilities Current liabilities Payable for investments purchased Distributions payable (Note 4) Payable for option contracts written Net assets attributable to holders of redeemable units \$ 18, Net assets attributable to holders of redeemable units Series A \$ 15, Series U (CAD)	351,243 24,791 207,311 647,850 106,072 65,965 819,887	30,279 5,696,877 - 27,539 16,120 43,659
Unrealized appreciation on foreign currency forward contracts (Note 6) 19, Liabilities Current liabilities Payable for investments purchased Distributions payable (Note 4) Payable for option contracts written Net assets attributable to holders of redeemable units \$ 18, Net assets attributable to holders of redeemable units Series A \$ 15, Series U (CAD)	24,791 ,207,311 647,850 106,072 65,965 819,887	5,696,877 - 27,539 16,120 43,659
Liabilities Current liabilities Payable for investments purchased Distributions payable (Note 4) Payable for option contracts written Net assets attributable to holders of redeemable units Net assets attributable to holders of redeemable units Series A Series U (CAD) 19, 19, 10, 11, 11, 12, 13, 14, 15, 15, 15, 15, 15, 15, 15	647,850 106,072 65,965 819,887	5,696,877 - 27,539 16,120 43,659
Liabilities Current liabilities Payable for investments purchased Distributions payable (Note 4) Payable for option contracts written Net assets attributable to holders of redeemable units Net assets attributable to holders of redeemable units Series A Series U (CAD) 3,	647,850 106,072 65,965 819,887	27,539 16,120 43,659
Current liabilities Payable for investments purchased Distributions payable (Note 4) Payable for option contracts written Net assets attributable to holders of redeemable units Net assets attributable to holders of redeemable units Series A \$ 15, Series U (CAD)	106,072 65,965 819,887	16,120 43,659
Payable for investments purchased Distributions payable (Note 4) Payable for option contracts written Net assets attributable to holders of redeemable units Net assets attributable to holders of redeemable units Series A \$ 15, Series U (CAD)	106,072 65,965 819,887	16,120 43,659
Distributions payable (Note 4) Payable for option contracts written Net assets attributable to holders of redeemable units Net assets attributable to holders of redeemable units Series A Series U (CAD) 3,	106,072 65,965 819,887	16,120 43,659
Payable for option contracts written Net assets attributable to holders of redeemable units Net assets attributable to holders of redeemable units Series A \$ 15, Series U (CAD) 3,	65,965 819,887	16,120 43,659
Net assets attributable to holders of redeemable units Series A Series U (CAD) \$ 18, \$ 18, \$ 15, \$ 3,	819,887	43,659
Net assets attributable to holders of redeemable units Net assets attributable to holders of redeemable units Series A \$ 15, Series U (CAD) 3,		
Net assets attributable to holders of redeemable units Series A \$ 15, Series U (CAD) 3,	,387,424 \$	5,653,218
Series A \$ 15, Series U (CAD) 3,		
Series A \$ 15, Series U (CAD) 3,		
Series U (CAD) 3,		
	,103,477 \$	3,420,296
Series U (USD) 2,	,283,947	2,232,922
	,579,894	1,719,550
Number of redeemable units outstanding (Note 4)		
	,075,000	200,000
Series U	175,000	100,000
Net assets attributable to holders of redeemable units per unit		
Series A \$	14.05 \$	17.10
Series U (CAD)		22.33
Series U (USD)	18.77	17.20





CTATEMENTS OF COMPREHENSIVE INCOME (LOCC)				
STATEMENTS OF COMPREHENSIVE INCOME (LOSS)				
For the year ended December 31		2020		2019
Income				
Net gain (loss) on investments				
Dividends	\$	316,343	\$	179,401
Net realized gain (loss) on sale of investments		(735,950)		(178,878)
Net change in unrealized appreciation (depreciation) of investments		1,921,585		1,367,116
Net gain (loss) on investments		1,501,978		1,367,639
Net gain (loss) on derivatives				
Net realized gain (loss) on options written		63,489		(122,285)
Net realized gain (loss) on foreign exchange		507,292		32,608
Net change in unrealized appreciation (depreciation) of options written		(27,690)		900
Net change in unrealized appreciation (depreciation) of foreign exchange		(5,958)		76,107
Net gain (loss) on derivatives		537,133		(12,670)
Total income (net)	\$	2,039,111	\$	1,354,969
		, ,	·	, ,
Expenses (Note 5)				
Management fees	\$	74,979	\$	48,896
Withholding taxes	•	47,566	•	26,897
Unitholder reporting costs		27,723		25,029
Audit fees		28,938		31,169
Transfer agency fees		7,641		10,201
Custodian fees and bank charges		45,123		66,497
Independent Review Committee fees		605		529
Filing fees		21,410		22,101
Legal fees		15,307		9,135
Transaction costs (Note 9)		32,657		12,976
Total expenses		301,949		253,430
Expenses absorbed by manager (Note 5)		(103,616)		(121,672)
Total expenses (net)		198,333		131,758
Increase (decrease) in net assets attributable to holders of redeemable		,		,
units	\$	1,840,778	\$	1,223,211
Increase (decrease) in net assets attributable to holders of redeemable units -	•	0.040.500	•	700 000
Series A Increase (decrease) in net assets attributable to holders of redeemable units -	\$	2,042,528	\$	769,932
Series U		(201,750)		453,279
				•
Increase (decrease) in net assets attributable to holders of redeemable units				
per unit - Series A (Note 4)	\$	3.59	\$	3.44
Increase (decrease) in net assets attributable to holders of redeemable units per unit - Series U (Note 4)		(1.61)		4.26
per unit - Jenes U (Note 4)		(1.01)		4.20

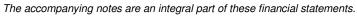




STATEMENTS OF CHANGES IN NET ASSETS ATTRIBUTABLE TO HOLDERS OF REDEEMABLE UNITS ALL SERIES		
For the year ended December 31	2020	2019
Net assets attributable to holders of redeemable units beginning of year	\$ 5,653,218	\$ 4,467,371
Increase (decrease) in net assets attributable to holders of redeemable units	\$ 1,840,778	\$ 1,223,211
Redeemable unit transactions		
Proceeds from issue of redeemable units	16,265,625	3,537,778
Redemption of redeemable units	(4,603,808)	(3,209,577)
Net redeemable unit transactions	\$ 11,661,817	\$ 328,201
Distributions to holders of redeemable units		
Net investment income	(113,888)	(62,986)
Return of capital	(654,501)	(302,579)
Total distributions to holders of redeemable units	\$ (768,389)	\$ (365,565)
Net assets attributable to holders of redeemable units end of year	\$ 18,387,424	\$ 5,653,218



STATEMENTS OF CHANGES IN NET ASSETS ATTRIBUTABLE TO HOLDERS OF REDEEMABLE UNITS				
SERIES A				
For the year ended December 31		2020		2019
Net assets attributable to holders of redeemable units beginning of year	\$	3,420,296	\$	2,514,147
Increase (decrease) in net assets attributable to holders of redeemable				
units	\$	2,042,528	\$	769,932
Redeemable unit transactions				
Proceeds from issue of redeemable units		12,555,148		1,975,762
Redemption of redeemable units		(2,318,900)		(1,614,635)
Net redeemable unit transactions	\$	10,236,248	\$	361,127
Distributions to holders of redeemable units				
Net investment income		(86,386)		(38,198)
Return of capital		(509,209)		(186,712)
Total distributions to holders of redeemable units	\$	(595,595)	\$	(224,910)
Total distributions to holders of redecinable units	Ψ	(000,000)	Ψ	(224,310)
Net assets attributable to holders of redeemable units end of year	\$	15,103,477	\$	3,420,296
STATEMENTS OF CHANGES IN NET ASSETS ATTRIBUTABLE TO HOLDERS OF REDEEMABLE UNITS				
SERIES U				
For the year ended December 31		2020		2019
	\$	2020 2,232,922	\$	201 <u>9</u> 1,953,224
For the year ended December 31 Net assets attributable to holders of redeemable units beginning of year	\$		\$	
For the year ended December 31	\$		\$	
For the year ended December 31 Net assets attributable to holders of redeemable units beginning of year Increase (decrease) in net assets attributable to holders of redeemable		2,232,922		1,953,224
For the year ended December 31 Net assets attributable to holders of redeemable units beginning of year Increase (decrease) in net assets attributable to holders of redeemable units		2,232,922		1,953,224
For the year ended December 31 Net assets attributable to holders of redeemable units beginning of year Increase (decrease) in net assets attributable to holders of redeemable units Redeemable unit transactions		2,232,922 (201,750)		1,953,224 453,279
For the year ended December 31 Net assets attributable to holders of redeemable units beginning of year Increase (decrease) in net assets attributable to holders of redeemable units Redeemable unit transactions Proceeds from issue of redeemable units		2,232,922 (201,750) 3,710,477		1,953,224 453,279 1,562,016
For the year ended December 31 Net assets attributable to holders of redeemable units beginning of year Increase (decrease) in net assets attributable to holders of redeemable units Redeemable unit transactions Proceeds from issue of redeemable units Redeemption of redeemable units	\$	2,232,922 (201,750) 3,710,477 (2,284,908)	\$	1,953,224 453,279 1,562,016 (1,594,942)
For the year ended December 31 Net assets attributable to holders of redeemable units beginning of year Increase (decrease) in net assets attributable to holders of redeemable units Redeemable unit transactions Proceeds from issue of redeemable units Redemption of redeemable units Net redeemable unit transactions	\$	2,232,922 (201,750) 3,710,477 (2,284,908) 1,425,569	\$	1,953,224 453,279 1,562,016 (1,594,942) (32,926)
For the year ended December 31 Net assets attributable to holders of redeemable units beginning of year Increase (decrease) in net assets attributable to holders of redeemable units Redeemable unit transactions Proceeds from issue of redeemable units Redemption of redeemable units Net redeemable unit transactions Distributions to holders of redeemable units Net investment income	\$	2,232,922 (201,750) 3,710,477 (2,284,908) 1,425,569	\$	1,953,224 453,279 1,562,016 (1,594,942) (32,926)
For the year ended December 31 Net assets attributable to holders of redeemable units beginning of year Increase (decrease) in net assets attributable to holders of redeemable units Redeemable unit transactions Proceeds from issue of redeemable units Redemption of redeemable units Net redeemable unit transactions Distributions to holders of redeemable units	\$	2,232,922 (201,750) 3,710,477 (2,284,908) 1,425,569	\$	1,953,224 453,279 1,562,016 (1,594,942) (32,926)





STATEMENTS OF CASH FLOWS	-			
For the year ended December 31		2020		2019
Operating activities				
Increase (decrease) in net assets attributable to holders of redeemable units	\$	1,840,778	\$	1,223,211
Add (deduct) items not affecting cash				
Foreign exchange (gain) loss on cash		(1,126)		(476)
Realized (gain) loss on sale of investments		735,950		178,878
Realized (gain) loss on options written		(63,489)		122,285
Change in unrealized (appreciation) depreciation of investments		(1,921,585)		(1,367,116)
Change in unrealized (appreciation) depreciation of options written		27,690		(900)
Change in unrealized (appreciation) depreciation of foreign exchange		5,958		(76,107)
Proceeds from sale of investments**		3,232,481		3,509,621
Purchases of investments**		(2,917,795)		(2,372,377)
Net change in non-cash assets and liabilities		(19,809)		(3,134)
Net cash flow provided by (used in) operating activities	\$	919,053	\$	1,213,885
Financing activities**				
Proceeds from redeemable units issued		1,369,274		1,327,273
Redemption of redeemable units		(1,084,016)		(2,157,226)
Distributions paid to holders of redeemable units (net of reinvestments)		(689,856)		(363,981)
Net cash flow provided by (used in) financing activities	\$	(404,598)	\$	(1,193,934)
Net increase (decrease) in cash during the year		514,455		19,951
Foreign exchange gain (loss) on cash		1,126		476
Cash, beginning of the year		75,074		54,647
Cash, end of the year	\$	590,655	\$	75,074
ousn, and or the year	Ψ	390,033	Ψ	13,014
Supplemental disclosure of cash flow information				
Dividends received, net of withholding taxes*	\$	249,438	\$	149,966
	•	,	•	,



The accompanying notes are an integral part of these financial statements.

^{*}included in operating activities
**net cash inflows (outflows) excludes trades that were not settled in cash (in-kind trades).

SCHEDULE OF INVESTMENTS As at December 31, 2020 Number of **Average** Fair % of Net **Shares** Security Cost (\$) Value (\$) Assets **EQUITIES** Banks 31,317 Bank of America Corporation 6.6 1,084,736 1,208,260 15,992 Citigroup Inc. 6.8 1,116,185 1,255,164 34,187 Fifth Third Bancorp 6.5 1,013,818 1,199,754 6.7 6,622 First Republic Bank 1,020,790 1,238,494 7,362 JPMorgan Chase & Co. 6.5 1,018,763 1,190,784 57,593 KeyCorp 1,051,881 1,203,019 6.6 7,279 M&T Bank Corporation 6.4 1,084,244 1,179,490 Regions Financial Corporation 6.5 58,620 976,372 1,202,833 6,485 The PNC Financial Services Group, Inc. 1,013,231 1,229,959 6.7 Truist Financial Corporation 6.5 19,676 1,103,732 1,200,435 19,885 U.S. Bancorp 1,073,436 1,179,268 6.4 31,479 Wells Fargo & Company 6.6 1,226,350 1,209,301 78.8 12,783,538 14,496,761 **Diversified Financials** 6.8 14,423 Morgan Stanley 919,506 1,258,145 3,751 The Goldman Sachs Group, Inc. 1,026,931 1,259,122 6.9 1,946,437 13.7 2,517,267 Insurance 8,542 The Allstate Corporation 6.5 1,133,497 1,195,281 1,133,497 1,195,281 6.5 **Total equities** 15,863,472 18,209,309 99.0



SCHEDULE OF INVESTMENTS (continued) As at December 31, 2020 Number of Average Fair % of Net **Contracts** Security Cost (\$) Value (\$) Assets **OPTIONS Banks** (3,000)Bank of America Corporation - Jan 2021 @ USD \$30 (1,918)(3,475)Citigroup Inc. - Jan 2021 @ USD \$62.5 (1,500)(2,302)(3,093)Fifth Third Bancorp - Jan 2021 @ USD \$28 (3,200)(1,964)(2,240)(900)First Republic Bank - Jan 2021 @ USD \$140 (2,946)(7,699)(0.1)JPMorgan Chase & Co. - Jan 2021 @ USD \$120 (700)(2,695)(6,683)KeyCorp - Jan 2021 @ USD \$16 (5,200)(2,726)(4,964)M&T Bank Corporation - Jan 2021 @ USD \$130 (700)(2,891)(2,584)Regions Financial Corporation - Jan 2021 @ USD \$16 (5,400)(2,555)(3,437)The PNC Financial Services Group, Inc. - Jan 2021 @ USD (600)\$145 (3,629)(4,811)(1,700)Truist Financial Corporation - Jan 2021 @ USD \$47 (3,895)(3,131)(2,900)U.S. Bancorp - Jan 2021 @ USD \$47.5 (1,743)(2,621)Wells Fargo & Company - Jan 2021 @ USD \$30 (3,000)(4,468)(3,875)(32,375)(49,970)(0.1)**Diversified Financials** Morgan Stanley - Jan 2021 @ USD \$65 (2,954)(1,400)(7,235)(0.1)The Goldman Sachs Group, Inc. - Jan 2021 @ USD \$245 (2,425)(7,080)(0.1)(5,379)(14,315)(0.2)Insurance (800)The Allstate Corporation - Jan 2021 @ USD \$110 (1,422)(1,680)(1,422)(1,680)**Total options** (0.3)(39,176)(65,965) **Total investments** 15,824,296 18,143,344 98.7 Foreign currency forward contracts (Note 6) 24,791 0.1 Other assets less liabilities 219,289 1.2 Net assets attributable to holders of redeemable units 18,387,424 100.0



NOTES TO THE ANNUAL FINANCIAL STATEMENTS

December 31, 2020

1. GENERAL INFORMATION

The Harvest US Bank Leaders Income ETF (the "Fund") is an investment fund established under the laws of the Province of Ontario pursuant to a Declaration of Trust dated January 26, 2018 and as amended and restated, being the inception date. There was no significant activity in the Fund from the date of inception to commencement of operations on January 31, 2018. The address of the Fund's registered office is 610 Chartwell Road, Oakville, Ontario, L6J 4A5.

The Fund's investment objectives are to provide unitholders with (i) monthly cash distributions; (ii) the opportunity for capital appreciation; and (iii) lower overall volatility of portfolio returns than would otherwise be experienced by owning Equity Securities¹ of the US Bank Leaders¹ directly. To achieve lower overall volatility of portfolio returns, the Fund will generally write covered call options on up to 33% of the portfolio securities.

2. BASIS OF ACCOUNTING

These annual financial statements have been prepared in accordance with International Financial Reporting Standards issued by the International Accounting Standards Board ("IFRS"). These annual financial statements were authorized for issue by Harvest Portfolios Group Inc. (the "Manager") on March 12, 2021.

3. SIGNIFICANT ACCOUNTING POLICIES

Financial instruments

The Fund recognizes financial instruments at fair value upon initial recognition, plus transaction costs in the case of financial instruments not measured at fair value through profit or loss ("FVTPL"). Transaction costs on financial assets and liabilities at FVTPL are expensed as incurred. Regular way purchases and sales of financial assets are recognized at their trade date. The Fund's investments and derivative assets and liabilities are measured at FVTPL based on its business model. The Fund's obligation for net assets attributable to holders of redeemable units is presented at the redemption amount. All other financial assets and liabilities are measured at amortized cost. Under this method, financial assets and liabilities reflect the amount required to be received or paid. Carrying values of other financial assets and liabilities at amortized cost approximate their fair values due to the short term to maturity. The Fund's accounting policies for measuring the fair value of its investments and derivatives are identical to those used in measuring its net asset value ("NAV") for transactions with unitholders. As at December 31, 2020 and December 31, 2019, there were no differences between the Fund's NAV per security and its net assets per security calculated in accordance with IFRS 9.

Fair value of investments and derivatives

Investments and derivatives that are traded in an active market are valued at their closing prices through recognized public stock exchanges or through recognized investment dealers on the valuation date. The Fund uses the last traded market price that falls within the bid-ask spread. In circumstances where the last traded price is not within the bid-ask spread, the Manager determines the point within the bid-ask spread that is most representative of fair value based on specific facts and circumstances. Investments held are represented by equities. Derivatives held include options and foreign currency forward contracts.

Investments and derivatives held that are not traded in an active market are valued using valuation techniques, on such basis and in such a manner established by the Manager. The value of any security for which, in the opinion of the Manager, the published market quotations are not readily available shall be the fair value as determined by the Manager. The fair values of certain securities may be determined using valuation models that are based, in part, on assumptions that are not supported by observable market inputs. These methods and procedures may include, but are not limited to, performing comparisons with prices of comparable or similar securities, obtaining valuation related information from issuers and/or other analytical data relating to the investment and using other available indication of value. These values are independently assessed internally to ensure that they are reasonable. However, because of the inherent uncertainty of valuation, the estimated fair values for the aforementioned securities and interests may be materially different from the values that would be used had a ready market for the security existed. The fair values of such securities are affected by the perceived credit risks of the issuer, predictability of cash flows and length of time to maturity.

Classification of redeemable units

Under IFRS, IAS 32 Financial Instruments – Presentation requires that units or shares of an entity which include a contractual obligation for the issuer to repurchase or redeem them for cash or another financial asset be classified as a financial liability unless certain criteria are met. The Fund's units include different redemption rights and in some instances

¹ As defined in the Fund's prospectus dated January 7, 2021.



12

are at 95% of market value of the units on the exchange. As a result, the Fund's units contain multiple contractual obligations and are presented as financial liabilities as they do not meet the criteria for classification as equity.

Cash

Cash is comprised of cash on deposit.

Investment transactions and income recognition

Net realized gain (loss) on sale of investments and net change in unrealized appreciation (depreciation) of investments are determined on an average cost basis. Dividend income is accounted for on the ex-dividend date. The cost of investments is determined using the average cost method.

Allocation of income and expense, and realized and unrealized capital gains and losses

Management fees directly attributable to a series are charged to that series. The Fund's shared operating expenses, income, and realized and unrealized capital gains and losses are generally allocated proportionately to each series based upon the relative net assets attributable to holders of redeemable units of each series. Realized and unrealized gains and losses from foreign currency forward contracts are allocated to Series A only.

Foreign currency translation

The Fund's subscriptions and redemptions are predominately denominated in Canadian dollars which is also the Fund's functional and presentation currency. Purchases and sales of investments denominated in foreign currencies and foreign currency dividend and interest income are translated into Canadian dollars at the rate of exchange prevailing at the time of the transactions. Realized and unrealized foreign currency gains or (losses) on investments are included in the Statements of Comprehensive Income (Loss) in "Net realized gain (loss) on sale of investments" and "Net change in unrealized appreciation (depreciation) of investments", respectively. Realized and unrealized foreign currency gains or (losses) on options are included in the Statements of Comprehensive Income (Loss) in "Net realized gain (loss) on options written" and "Net change in unrealized appreciation (depreciation) of options written", respectively. Realized and unrealized foreign currency gains or losses on assets and liabilities, other than investments and options, denominated in foreign currencies are included in the Statements of Comprehensive Income (Loss) in "Net realized gain (loss) on foreign exchange" and "Net change in unrealized appreciation (depreciation) of foreign exchange", respectively. Foreign currency assets and liabilities in the Statements of Financial Position are translated into Canadian dollars on the statement date.

Foreign currency forward contracts

The Fund will enter into foreign currency forward contracts to hedge against exposure to foreign currency fluctuations. The fair value of these contracts is based on the difference between the contract rate and current forward market rate for the underlying currency at the measurement date applied to the contract's notional amount and adjusted for counterparty risk. Upon closing of a contract, the gain or loss is included in the Statements of Comprehensive Income (Loss) in "Net realized gain (loss) on foreign exchange". The unrealized gains or losses on forward contracts are included in the Statements of Comprehensive Income (Loss) in "Net change in unrealized appreciation (depreciation) of foreign exchange" and are allocated to Series A only until closed out or partially settled.

Offsetting financial instruments

Financial assets and financial liabilities are offset and the net amount reported in the Statements of Financial Position when there is a legally enforceable right to offset the recognized amounts and there is an intention to settle on a net basis, or realize the asset and settle the liability simultaneously.

Redeemable units valuation

The NAV of each series on a particular date will be equal to each series' proportionate share of the assets of the Fund less each series' proportionate share of the liabilities of the Fund except for forwards which are only attributed to Series A, expressed in Canadian dollars at the applicable exchange rate on such date. The NAV and NAV per unit will be calculated on any day on which the Toronto Stock Exchange ("TSX") is open for trading ("Business Day").

Options

An option is a contractual arrangement under which the seller (writer) grants the purchaser (holder) the right, but not the obligation, either to buy (a call option) or sell (a put option) at or by a set date or during a set period, a specific amount of securities or a financial instrument at a pre-determined price. The seller receives a premium from the purchaser in consideration for the assumption of a future securities price.

The premium received upon writing an option is recorded at cost as "Payable for option contracts written" in the Statements of Financial Position. As long as the position of the written option is maintained, the liability for written options is revalued at an amount equal to the current market value of the option. Any gain or loss resulting from revaluation is reflected in the Statements of Comprehensive Income (Loss) in "Net changes in unrealized appreciation (depreciation) of options written".

The gain or loss on sale or expiry of options is reflected in the Statements of Comprehensive Income (Loss) in "Net realized gain (loss) on sale of options".



Increase (decrease) in net assets attributable to holders of redeemable units per unit

"Increase (decrease) in net assets attributable to holders of redeemable units per unit" in the Statements of Comprehensive Income (Loss) represents the increase (decrease) in net assets attributable to holders of redeemable units per series, divided by the weighted average units outstanding for the financial period for the respective series.

Critical accounting estimates and judgments

The preparation of financial statements requires management to use judgment in applying its accounting policies and to make estimates and assumptions about the future. The following discusses the most significant accounting judgments and estimates that the Fund has made in preparing the financial statements:

a) Fair value measurement of derivatives and securities not quoted in an active market

The Fund may hold financial instruments that are not quoted in active markets, including derivatives. Fair values of such instruments are determined using valuation techniques and may be determined using reputable pricing sources (such as pricing agencies) or indicative prices from market makers. Broker quotes as obtained from the pricing sources may be indicative and not executable or binding. Refer to Note 7 for further information about the fair value measurement of the Fund's financial instruments.

b) Classification and measurement of investments and derivatives under IFRS 9

In classifying and measuring financial instruments held by the Fund, the Manager is required to make significant judgments about the business model in which the portfolio of investments and derivatives is held. The Manager has determined that the Fund's business model is one in which its portfolio is managed and performance evaluated on a fair value basis under IFRS 9.

4. REDEEMABLE UNITS

The authorized capital of the Fund consists of an unlimited number of transferable units of each series, each of which represents an equal, undivided interest in their respective series' net assets of the Fund. Except as provided in the Declaration of Trust, all units have equal rights and privileges. Each unit is entitled to one vote at all meetings of unitholders and is entitled to participate equally in any and all distributions made by the Fund. The Series A units trade on the TSX under the symbol HUBL and Series U under the symbol HUBL.U. As at December 31, 2020, the closing price for Series A and Series U units was \$13.97 and \$14.66 USD per unit, respectively (December 31, 2019 - Series A \$17.06; Series U \$17.34 USD).

Subscriptions and Redemptions

On any Business Day, a designated broker or underwriter may place a subscription or redemption order for an integral multiple of the prescribed number of units of the ETF.

If the subscription or redemption order is accepted, the ETF will issue or redeem units to/from the designated broker or underwriter generally by the second trading day after the date on which the subscription or redemption order is accepted. For each prescribed number of units issued or redeemed, a designated broker or underwriter must deliver or receive payment consisting of:

- (a) A basket of applicable securities and cash in an amount sufficient so that the value of the securities, and the cash received is equal to the NAV of the units issued or redeemed; or
- (b) Cash in the amount equal to the NAV of the units issued or redeemed.

On any Business Day, unitholders may redeem units for cash or exchange units for baskets of securities and cash. Units redeemed for cash may be redeemed at a redemption price per unit equal to 95% of the closing price for the units on the TSX on the effective day of the redemption, subject to a maximum redemption price per unit equal to NAV. Units exchanged for baskets of securities will be exchanged at a price equal to the NAV of the units on the effective date of the exchange request, payable by delivery of baskets of securities and cash. The units will be redeemed in the exchange.



The following units were issued and/or redeemed during the year:

	Series A	Series U
Total outstanding as at January 1, 2019	175,000	100,000
Redeemable units issued	125,000	75,000
Redeemable units redeemed	(100,000)	(75,000)
Total outstanding as at December 31, 2019	200,000	100,000
Redeemable units issued	1,075,000	225,000
Redeemable units redeemed	(200,000)	(150,000)
Total outstanding as at December 31, 2020	1,075,000	175,000

The weighted average number of units outstanding during the year ended December 31, 2020 was 569,467 units for Series A (2019 – 223,630 units) and 125,205 for Series U (2019 – 106,370 units).

Distributions

The Fund intends to make monthly cash distributions to unitholders of record on the last Business Day of each month and pay such cash distributions on or before the 15th day of the following month. The total distribution amount was \$768,389 (Series A \$595,595 and Series U \$172,794) for the year ended December 31, 2020 (2019 - Series A \$224,910; Series U \$140,655).

5. RELATED PARTY TRANSACTIONS AND OTHER EXPENSES

Management fees

The Manager is responsible for managing the Fund's overall business and operations and provides key management personnel to the Fund. The Fund pays the Manager an annual management fee of 0.75%, plus applicable taxes, based on a percentage of the average daily NAV of the Fund.

Operating expenses

The Fund is responsible for operating expenses relating to the carrying on of its business, including custodial services, interest, taxes, legal, audit fees, transfer agency services relating to the issue and redemption of units, and the cost of financial and other reports, costs and expenses for the Fund's Independent Review Committee ("IRC"), including fees and expenses of the IRC members and compliance with applicable laws, regulations and policies. The Manager pays for such expenses on behalf of the Fund, except for certain expenses such as interest, and is then reimbursed by the Fund.

Other expenses

The Manager will be reimbursed by the Fund for all reasonable costs, expenses and liabilities incurred by the Manager for performance of services on behalf of the Fund in connection with the discharge by the Manager of its duties hereunder. Such costs and expenses may include, without limitation: mailing and printing expenses for reports to unitholders and other unitholder communications; a reasonable allocation of salaries and benefits; and other administrative expenses and costs incurred in connection with the Fund's continuous public offering and other obligations. These expenses are allocated by the Manager on a reasonable basis, across all the Harvest Portfolios Group Inc. funds, and series of each applicable fund. These expenses were \$6,389 for the year ended December 31, 2020 (2019 - \$4,715) and are included in the unitholder reporting costs on the Statements of Comprehensive Income (Loss).

Waivers and absorptions

At its sole discretion, the Manager may waive management fees or absorb expenses of the Fund. There were no management fee waivers for the year ended December 31, 2020. The Manager absorbed \$103,616 of expenses of the Fund for the year ended December 31, 2020 (2019 - \$121,672). The Manager may cease doing so at any time without notice to unitholders.

6. FOREIGN CURRENCY FORWARD CONTRACTS

The Fund enters into foreign currency forward contracts to hedge assets and liabilities denominated in foreign currencies of Series A only. Foreign currency forward contracts entered into by the Fund represent a firm commitment to buy or sell a currency at a specified value and point in time based upon an agreed or contracted quantity. The value of the foreign currency forward contract is the difference between the contract rate and the current forward rate at the measurement date applied to the contract's notional amount and adjusted for counterparty risk.



At December 31, 2020 and December 31, 2019, the Fund had entered into the following foreign currency forward contracts:

As at December 31, 2020								
Counterparty	Settlement date	Purchased currency	Sold currency	Unrealized gain (loss)	Contract price			
Canadian Imperial Bank of Commerce A+	February 17, 2021	CAD \$13,453,888	USD \$10,550,000	\$26,774	0.7842			
Canadian Imperial Bank of Commerce A+	February 17, 2021	USD \$400,000	CAD \$514,062	(\$4,977)	1.2852			
Canadian Imperial Bank of Commerce A+	February 17, 2021	CAD \$982,982	USD \$770,000	\$2,994	0.7833			
Total				\$24,791				

As at December 31, 2019								
Counterparty	Settlement date	Purchased currency	Sold currency	Unrealized gain (loss)	Contract price			
Canadian Imperial Bank of Commerce A+	February 19, 2020	CAD \$3,392,861	USD \$2,590,000	\$30,279	0.7634			
Total				\$30,279				

Offsetting of foreign currency forward contracts

As at December 31, 2020, the Fund had foreign exchange settlements for its foreign currency forward contracts that met the criteria for offsetting in the Statements of Financial Position. As at December 31, 2019, the Fund did not have any foreign exchange settlements for its foreign currency forward contracts that met the criteria. The following tables present the recognized financial instruments that were offset as at December 31, 2020 and that were not offset as of December 31, 2019. There would be no further offsetting in the event of bankruptcy of the counterparty.

December 31, 2020						
Financial assets and liabilities	Gross assets (liabilities)	Amounts eligible for offset	Net offset amounts			
Derivative assets	\$29,768	(\$4,977)	\$24,791			
Derivative liabilities	(\$4,977)	\$4,977	-			

December 31, 2019							
Financial assets and liabilities	Gross assets (liabilities)	Amounts eligible for offset	Net offset amounts				
Derivative assets	\$30,279	-	\$30,279				
Derivative liabilities	-	-	-				

7. FINANCIAL RISK MANAGEMENT

Investment activities of the Fund expose it to a variety of financial risks: credit risk, liquidity risk and market risk (including interest rate risk, other price risk and currency risk). The Manager seeks to minimize these risks by employing experienced portfolio managers that will manage the security portfolios of the Fund on a daily basis according to market events and the investment objectives of the Fund. To assist in managing risk, the Manager also maintains a governance structure that oversees the Fund's investment activities and monitors compliance with the Fund's stated investment strategy and securities regulations.

Other price risk

Other price risk is the risk that the fair value or future cash flows of a financial instrument will fluctuate because of changes in market prices. The value of securities in the Fund's portfolio may be affected by the stock market conditions rather than each company's performance. Developments in the market are affected by general economic and financial conditions. Political, social and environmental factors can also affect the value of any investment. The spread of the coronavirus ("COVID-19") has caused volatility in the global financial markets and a slowdown in the global economy over the past year and may have a continued adverse impact on the financial performance of the Fund's investments. The extent of the overall impact to financial markets and the economy are highly uncertain and cannot be predicted as they will depend on the duration and



renewed spread of the outbreak along with ongoing government restrictions. If the financial markets and/or the overall economy continue to be impacted for an extended period, the Fund's future investment results may be materially adversely affected.

As at December 31, 2020, 99.0% (December 31, 2019 – 98.7%) of the Fund's net assets attributable to holders of redeemable units were traded on public stock exchanges. If equity prices on these exchanges had increased or decreased by 5%, as at period end, with all other factors remaining constant, net assets attributable to holders of redeemable units would have increased or decreased by approximately \$910,465 (December 31, 2019 - \$278,978).

In practice, the actual trading results may differ, and the difference could be material.

Currency risk

Currency risk is the risk that the value of investments denominated in currencies other than the functional currency of the Fund will fluctuate as a result of changes in foreign exchange rates. When a Fund buys an investment priced in a foreign currency and the exchange rate between the Canadian dollar and the foreign currency changes unfavorably, it could reduce the value of the Fund's investment.

The tables below summarize the Fund's net exposure to currency risk. Amounts shown are based on the carrying value of monetary and non-monetary assets (including derivatives and the underlying principal (notional) amount of forward currency contracts, if any).

As at December 31, 2020						
Currency	Currency exposure*	Forward contracts*	Net currency exposure*	As a % of net assets		
U.S. Dollar	\$18,481,324	\$13,898,016	\$4,583,308	24.9		

^{*}In Canadian dollars

As at December 31, 2019							
Currency	Currency exposure*	Forward contracts*	Net currency exposure*	As a % of net assets			
U.S. Dollar	\$5,586,850	\$3,362,582	\$2,224,268	39.4			

^{*}In Canadian dollars

The non-monetary currency exposure was \$18,143,344 (December 31, 2019 - \$5,563,430) and the monetary exposure was \$337,980 (December 31, 2019 - \$23,420).

As at December 31, 2020 if the Canadian dollar had strengthened or weakened by 5% in relation to U.S. dollar, with all other variables held constant, the Fund's net assets attributable to holders of redeemable units would have decreased or increased, respectively, by approximately \$229,165 (December 31, 2019 - \$111,213) or 1.3% (December 31, 2019 - 2.0%) based on the net currency exposure. In practice, the actual results may differ from this sensitivity analysis and the difference could be material.

As all of the securities in the portfolio investments are denominated in U.S. dollars and related dividends and premiums from call options received, if applicable, are in U.S. dollars, the Fund enters into a forward currency contract on substantially all of the value of the proportionate share of Series A portfolio investments back to the Canadian dollar at all times.

Interest rate risk

Interest rate risk arises from the possibility that changes in interest rates will affect future cash flows or fair value of financial instruments. Interest rate risk arises when the Fund invests in interest-bearing financial instruments. As at December 31, 2020 and 2019, the Fund did not hold any bonds or money market instruments; therefore, the Fund has no significant exposure to interest rate risk.

Liquidity risk

Liquidity risk is defined as the risk that a fund may not be able to settle or meet its obligations on time or at a reasonable price. The Fund is exposed to redemption of units as described in Note 4. Since the settlement of redemptions is primarily by delivery of securities, the Fund is not exposed to any significant liquidity risk. Therefore, in order to maintain sufficient liquidity, the Fund primarily invests in securities that are actively traded in public markets and can be readily disposed of to raise liquidity. In addition, the Fund retains sufficient cash and cash equivalent positions to maintain liquidity.

As at December 31, 2020 and 2019 all the Fund's financial liabilities had maturities of less than three months.



Credit risk

Credit risk is the risk that a counterparty to a financial instrument will fail to discharge an obligation or commitment that it has entered into with the Fund.

All transactions executed by the Fund in listed securities are settled/paid for upon delivery using approved brokers. The risk of default is considered minimal, as delivery of securities sold is only made once the broker has received payment. Payment is made on a purchase once the securities have been received by the broker. The trade will fail if either party fails to meet its obligation.

The Fund enters into foreign currency forward contracts which are exposed to credit risk. The maximum credit risk exposure is the unrealized gain on the forward contracts.

As at December 31, 2020 and 2019, the Fund did not have significant credit risk exposure. All cash held by the fund is held with a reputable and regulated financial institution.

Fair value of financial instruments

The Fund classifies fair value measurements within a hierarchy which gives the highest priority to unadjusted quoted prices in active markets for identical assets or liabilities (Level 1) and the lowest priority to unobservable inputs (Level 3). The three levels of the fair value hierarchy are:

Level 1: Quoted prices (unadjusted) in active markets for identical assets or liabilities that the entity can access at the measurement date:

Level 2: Inputs other than quoted prices included within Level 1 that are observable for the asset or liability, either directly (i.e. as prices) or indirectly (i.e. derived from prices); and

Level 3: Inputs for the asset or liability that are not based on observable market data.

The table below summarizes the fair value of the Fund's financial instruments using the following fair value hierarchy:

Transfers between levels of the fair value hierarchy are deemed to have occurred at the beginning of the reporting period.

Securities classification:

Investments at fair value as at December 31, 2020				
	Level 1 (\$)	Level 2 (\$)	Level 3 (\$)	Totals (\$)
Financial Assets				
Equities				
Common Stock	18,209,309	-	-	18,209,309
Derivatives				
Foreign currency forward contracts	-	24,791	-	24,791
Total Financial Assets	18,209,309	24,791	-	18,234,100
Financial Liabilities				
Derivatives				
Options	(65,965)	-	-	(65,965)
Total Financial Liabilities	(65,965)	-	-	(65,965)

Investments at fair value as at December 31, 2019				
	Level 1 (\$)	Level 2 (\$)	Level 3 (\$)	Totals (\$)
Financial Assets				
Equities				
Common Stock	5,579,550	-	-	5,579,550
Derivatives				
Foreign currency forward contracts	-	30,279	-	30,279
Total Financial Assets	5,579,550	30,279	-	5,609,829



Investments at fair value as at December	ments at fair value as at December 31, 2019 (continued)			
	Level 1 (\$)	Level 2 (\$)	Level 3 (\$)	Totals (\$)
Financial Liabilities				
Derivatives				
Options	(16,120)	-	-	(16,120)
Total Financial Liabilities	(16,120)	-	-	(16,120)

There were no Level 3 securities held by the Fund as at December 31, 2020 and 2019, and there were no transfers between Level 1 and Level 2 for the year ended December 31, 2020 and 2019.

The value of the equities and options is based on quoted prices. The value of the foreign currency forward contract is determined as the difference between the contract rate and the current forward rate at the measurement date applied to the contract's notional amount and adjusted for counterparty risk.

Concentration Risk

Concentration risk arises as a result of the concentration of exposures within the same category, whether it is geographical location, product type, industry, sector or counterparty type. The following is a summary of the Fund's concentration risk by country and industry in which the companies held in the portfolio operate.

Geography:

As at	December 31, 2020	December 31, 2019
	% of net assets	% of net assets
United States	99.0	98.7
Cash and other assets and liabilities	1.2	1.1
Foreign currency forward contracts	0.1	0.5
Options	(0.3)	(0.3)
Totals	100.0	100.0

Market Segment:

As at	December 31, 2020	December 31, 2019
	% of net assets	% of net assets
Banks	78.8	79.0
Diversified Financials	13.7	13.3
Insurance	6.5	6.4
Cash and other assets and liabilities	1.2	1.1
Foreign currency forward contracts	0.1	0.5
Options	(0.3)	(0.3)
Total	100.0	100.0

8. TAXATION

The Fund qualifies as a mutual fund trust under the Income Tax Act (Canada). For tax purposes, the Fund has a December 15 year end. All of the Fund's net income for tax purposes and sufficient net capital gains realized in any period are required to be distributed to unitholders such that no income tax is payable by the Fund. As a result, the Fund does not record income taxes. Since the Fund does not record income taxes, the tax benefit of capital and non-capital losses has not been reflected in the Statements of Financial Position as a deferred income tax asset. Capital losses may be carried forward indefinitely to reduce future realized capital gains. Non-capital losses may be carried forward for 20 years and applied against future taxable income.

As at the last taxation year end, the Fund had \$377,503 of capital losses, which can be carried forward indefinitely and applied against future capital gains. There are no non-capital losses available to offset against income in future years.



The Fund may incur withholding taxes imposed by certain countries on investment income and capital gains. Such income and gains are recorded on a gross basis and the related withholding taxes are shown as a separate expense in the Statements of Comprehensive Income (Loss).

As the Manager is a resident of Ontario, the expenses paid by the Fund generally include HST of 13%. HST is calculated using the residency of unitholders in the Fund as at specific times, rather than the physical location of the Manager. A blended rate refund is filed with the Canada Revenue Agency on behalf of the Fund, in arrears, using each province's HST rate or GST rate in the case of non-participating provinces.

9. SOFT DOLLAR COMMISSIONS

Brokerage commissions paid to certain brokers may, in addition to paying for the cost of brokerage services in respect of security transactions, also provide for the cost of investment research services provided to the investment manager. The value of such research services included in commissions paid to brokers for year ended December 31, 2020 and 2019 amounted to \$nil.





Head Office

610 Chartwell Road, Suite 204 Oakville, Ontario L6J 4A5 Phone Number: 416.649.4541

Toll Free: 866.998.8298 Fax Number: 416.649.4542

Email: info@harvestportfolios.com

CAUTION REGARDING FORWARD-LOOKING STATEMENTS

This document may contain forward-looking statements relating to anticipated future events, results, circumstances, performance or expectations that are not historical facts but instead represent our beliefs regarding future events. By their nature, forward-looking statements require us to make assumptions and are subject to inherent risks and uncertainties. There is significant risk that predictions and other forward-looking statements will not prove to be accurate. We caution readers of this document not to place undue reliance on our forward-looking statements as a number of factors could cause actual future results, conditions, actions or events to differ materially from the targets, expectations, estimates or intentions expressed or implied in the forward-looking statements. Actual results may differ materially from management expectations as projected in such forward-looking statements for a variety of reasons, including but not limited to market and general economic conditions, interest rates, regulatory and statutory developments, the effects of competition in the geographic and business areas in which the Fund may invest and the risks detailed from time to time in the Fund's prospectus or offering memorandum. We caution that the foregoing list of factors is not exhaustive and that when relying on forward-looking statements to make decisions with respect to investing in the Fund, investors and others should carefully consider these factors, as well as other uncertainties and potential events, and the inherent uncertainty of forward-looking statements. Due to the potential impact of these factors, the Fund does not undertake, and specifically disclaims, any intention or obligation to update or revise any forward-looking statements, whether as a result of new information, future events or otherwise, unless required by applicable law.

