

INTERIM FINANCIAL STATEMENTS (Unaudited)

Harvest Global Gold Giants Index ETF

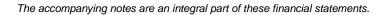
June 30, 2022



STATEMENTS OF FINANCIAL POSITION (Unaudited)		_	
As at	June 30, 2022		December 31, 2021
Assets			
Current assets			
Investments	\$ 3,270,619	\$	5,959,920
Cash	35,771		41,477
Dividends receivable	2,326		3,496
	3,308,716		6,004,893
Net assets attributable to holders of redeemable units	\$ 3,308,716	\$	6,004,893
Number of redeemable units outstanding (Note 4)	150,000		225,000
Net assets attributable to holders of redeemable units per unit	\$ 22.06	\$	26.69

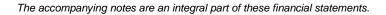


STATEMENTS OF COMPREHENSIVE INCOME (LOSS) (Unaudited)		
For the period ended June 30,	2022	2021
Income		
Net gain (loss) on investments		
Dividends	\$ 47,717	\$ 70,381
Net realized gain (loss) on sale of investments	(306,069)	219,951
Net realized gain (loss) on foreign exchange	115	(469)
Net change in unrealized appreciation (depreciation) of investments	(338,429)	(1,148,592)
Net change in unrealized appreciation (depreciation) of foreign exchange	(88)	1,078
Net gain (loss) on investments	(596,754)	(857,651)
Total income (net)	\$ (596,754)	\$ (857,651)
Expenses (Note 5)		
Management fees	\$ 10,592	\$ 15,226
Withholding taxes	1,498	1,135
Unitholder reporting costs	16,984	16,394
Audit fees	16,398	15,341
Transfer agency fees	4,267	4,258
Custodian fees and bank charges	21,405	21,623
Independent Review Committee fees	102	309
Filing fees	15,468	19,788
Legal fees	6,596	11,480
Transaction costs (Note 8)	9,028	11,254
Total expenses	102,338	116,808
Expenses absorbed by manager (Note 5)	(76,059)	(81,315)
Total expenses (net)	\$ 26,279	\$ 35,493
Increase (decrease) in net assets attributable to holders of redeemable units	\$ (623,033)	\$ (893,144)
Increase (decrease) in net assets attributable to holders of redeemable units per unit (Note 4)	\$ (3.52)	\$ (3.74)





STATEMENTS OF CHANGES IN NET ASSETS ATTRIBUTABLE TO HOLDERS OF REDEEMABLE UNITS (Unaudited)		
For the period ended June 30,	2022	2021
Net assets attributable to holders of redeemable units beginning of period	\$ 6,004,893	\$ 9,306,253
Increase (decrease) in net assets attributable to holders of redeemable units	\$ (623,033)	\$ (893,144)
Redeemable unit transactions		
Proceeds from issue of redeemable units	-	1,318,335
Redemption of redeemable units	(2,073,144)	(3,034,590)
Net redeemable unit transactions	\$ (2,073,144)	\$ (1,716,255)
Net assets attributable to holders of redeemable units end of period	\$ 3,308,716	\$ 6,696,854






STATEMENTS OF CASH FLOWS

(Unaudited)				
For the period ended June 30,		2022		2021
Operating activities				
Increase (decrease) in net assets attributable to holders of redeemable units	\$	(623,033)	\$	(893,144)
Add (deduct) items not affecting cash:				
Foreign exchange (gain) loss of cash		(125)		1,144
Realized (gain) loss on sale of investments		306,069		(219,951)
Change in unrealized (appreciation) depreciation of investments		338,429		1,148,592
Change in unrealized (appreciation) depreciation of foreign exchange		88		(1,078)
Proceeds from sale of investments*		1,654,727		3,931,560
Purchases of investments*		(1,165,375)		(2,041,179)
Net change in non-cash assets and liabilities		1,082		1,954
Net cash flow provided by (used in) operating activities	\$	511,862	\$	1,927,898
Financing activities				
Financing activities Net proceeds from redeemable units issued*				1,318,335
Net redemption of redeemable units*		(517,693)		(3,034,590)
Distributions paid to holders of redeemable units		(317,093)		(3,034,390)
Net cash flow provided by (used in) financing activities	\$	(517,693)	\$	(1,967,537)
Net cash now provided by (used in) infancing activities	Ψ	(517,093)	Ą	(1,967,537)
Net increase (decrease) in cash during the period		(5,831)		(39,639)
Foreign exchange gain (loss) on cash		125		(1,144)
Cash, beginning of the period		41,477		100,730
Cash, end of the period	\$	35,771	\$	59,947
Complemental disclosure of each flow information				
Supplemental disclosure of cash flow information		47 200		70 100
Dividends received, net of withholding taxes** *evalues applicable trades that were not settled in cash (in-kind trades)		47,389		70,122

^{*}excludes applicable trades that were not settled in cash (in-kind trades)
**included in operating activities



The accompanying notes are an integral part of these financial statements.

SCHEDULE OF (Unaudited)	FINVESTMENTS			
As at June 30,	2022			
Number		Average	Fair	% of Net
of Shares	Security	Cost (\$)	Value (\$)	Assets
	EQUITIES			
	Gold			
2,745	Agnico Eagle Mines Limited	196,503	161,735	4.9
20,287	Alamos Gold Inc., Class A	187,925	183,192	5.5
36,043	B2Gold Corp.	213,184	157,148	4.8
7,151	Barrick Gold Corporation	186,404	162,757	4.9
18,251	Centerra Gold Inc.	212,262	159,331	4.8
6,297	Endeavour Mining PLC	188,829	167,933	5.1
59,506	Evolution Mining Limited	246,938	125,832	3.8
1,061	Franco-Nevada Corporation	160,767	179,649	5.4
33,352	Kinross Gold Corporation	245,969	152,752	4.6
8,264	Newcrest Mining Limited	218,442	153,384	4.6
2,217	Newmont Corporation	154,649	170,282	5.1
24,284	Northern Star Resources Limited	268,600	147,580	4.5
26,244	NovaGold Resources Inc.	287,738	161,401	4.9
13,400	Osisko Gold Royalties Ltd.	185,858	173,932	5.3
1,242	Royal Gold, Inc.	179,225	170,709	5.2
7,437	SSR Mining Inc.	172,701	159,896	4.8
3,649	Wheaton Precious Metals Corp.	171,321	169,241	5.1
28,858	Yamana Gold Inc.	163,333	172,859	5.2
		3,640,648	2,929,613	88.5
-	Precious Metals & Minerals	, ,	, ,	
14,700	Fresnillo PLC	225,071	176,621	5.3
6,500	Pan American Silver Corp.	183,950	164,385	5.0
•	•	409,021	341,006	10.3
	Total investments	4,049,669	3,270,619	98.8
	Other assets less liabilities		38,097	1.2
	Net assets attributable to holders of redeemable units		3,308,716	100.0



NOTES TO THE INTERIM FINANCIAL STATEMENTS (Unaudited)

June 30, 2022

1. GENERAL INFORMATION

Harvest Global Gold Giants Index ETF (the "Fund") is an investment fund established under the laws of the Province of Ontario pursuant to a Declaration of Trust dated January 7, 2019 and as amended and restated, being the inception date. There was no significant activity in the Fund from the date of inception to commencement of operations on January 10, 2019. The address of the Fund's registered office is 610 Chartwell Road, Oakville, Ontario L6J 4A5.

The Fund's investment objective is to replicate, to the extent reasonably possible and before fees and expenses, the performance of the Solactive Global Gold Giants Index TR (the "Index"). The Fund primarily invests in large gold mining issuers that are listed on a regulated stock exchange in North America, Australia or in certain European countries. As part of the investment strategy, the Fund will hold the Constituent Securities¹ of the Index in approximately the same proportion as they are reflected in that Index or may hold securities of one or more exchange traded funds that replicate the performance of the applicable Index, or a subset of such Index. The Fund will invest in its own portfolio comprised of various securities and instruments which may include, but are not limited to, equity and equity related securities. If market conditions require, in order to preserve capital, the Fund may seek to invest a substantial portion of its assets in cash and cash equivalent.

2. BASIS OF ACCOUNTING

These interim financial statements have been prepared in accordance with International Financial Reporting Standards ("IFRS") applicable to the preparation of interim financial statements, including International Accounting Standard 34, Interim Financial Reporting. These interim financial statements were authorized for issue by Harvest Portfolios Group Inc. (the "Manager") on August 17, 2022.

3. SUMMARY OF SIGNIFICANT ACCOUNTING POLICIES

Financial instruments

The Fund recognizes financial instruments at fair value upon initial recognition, plus transaction costs in the case of financial instruments not measured at fair value through profit or loss ("FVTPL"). Transaction costs on financial assets and liabilities at FVTPL are expensed as incurred. Regular way purchases and sales of financial assets are recognized at their trade date. The Fund's investments and derivative assets and liabilities are measured at FVTPL based on its business model. The Fund's obligation for net assets attributable to holders of redeemable units is presented at the redemption amount. All other financial assets and liabilities are measured at amortized cost. Under this method, financial assets and liabilities reflect the amount required to be received or paid. Carrying values of other financial assets and liabilities at amortized cost approximate their fair values due to the short term to maturity. The Fund's accounting policies for measuring the fair value of its investments and derivatives are identical to those used in measuring its net asset value (NAV) for transactions with unitholders. As at June 30, 2022 and and December 31, 2021, there were no differences between the Fund's NAV per security and its net assets per security calculated in accordance with IFRS 9.

Fair value of investments and derivatives

Investments and derivatives that are traded in an active market are valued at their closing prices through recognized public stock exchanges or through recognized investment dealers on the valuation date. The Fund uses the last traded market price that falls within the bid-ask spread. In circumstances where the last traded price is not within the bid-ask spread, the Manager determines the point within the bid-ask spread that is most representative of fair value based on specific facts and circumstances. Investments held are represented by equities.

Investments and derivatives held that are not traded in an active market are valued using valuation techniques, on such basis and in such a manner established by the Manager. The value of any security for which, in the opinion of the Manager, the published market quotations are not readily available shall be the fair value as determined by the Manager. The fair values of certain securities may be determined using valuation models that are based, in part, on assumptions that are not supported by observable market inputs. These methods and procedures may include, but are not limited to, performing comparisons with prices of comparable or similar securities, obtaining valuation related information from issuers and/or other analytical data relating to the investment and using other available indication of value. These values are independently assessed internally to ensure that they are reasonable. However, because of the inherent uncertainty of valuation, the estimated fair values for the aforementioned securities and interests may be materially different from the values that would be used had a ready market for the security existed. The fair values of such securities are affected by the perceived credit risks of the issuer, predictability of cash flows and length of time to maturity.

¹ As defined in the Fund's prospectus dated November 1, 2021.



-

Classification of redeemable units

Under IFRS, IAS 32 Financial Instruments – Presentation requires that units or shares of an entity which include a contractual obligation for the issuer to repurchase or redeem them for cash or another financial asset be classified as a financial liability unless certain criteria are met. The Fund's units include different redemption rights and in some instances are at 95% of market value of the units on the exchange. As a result, the Fund's units contain multiple contractual obligations and are presented as financial liabilities as they do not meet the criteria for classification as equity.

Cash

Cash is comprised of cash on deposit.

Investment transactions and income recognition

Net realized gain (loss) on sale of investments and net change in unrealized appreciation (depreciation) of investments are determined on an average cost basis. Dividend income is accounted for on the ex-dividend date. The cost of investments is determined using the average cost method.

Foreign currency translation

The Fund's subscriptions and redemptions are predominately denominated in Canadian dollars which is also the Fund's functional and presentation currency. Purchases and sales of investments denominated in foreign currencies and foreign currency dividend and interest income are translated into Canadian dollars at the rate of exchange prevailing at the time of the transactions. Realized and unrealized foreign currency gains or (losses) on investments are included in the Statements of Comprehensive Income (Loss) in "Net realized gain (loss) on sale of investments" and "Net change in unrealized appreciation (depreciation) of investments", respectively. Realized and unrealized foreign currency gains or losses on assets and liabilities, other than investments, denominated in foreign currencies are included in the Statements of Comprehensive Income (Loss) in "Net realized gain (loss) on foreign exchange" and "Net change in unrealized appreciation (depreciation) of foreign exchange", respectively. Foreign currency assets and liabilities in the Statements of Financial Position are translated into Canadian dollars on the statement date.

Redeemable units valuation

The NAV on a particular date will be equal to the aggregate value of the assets of the Fund less the aggregate value of the liabilities of the Fund, expressed in Canadian dollars at the applicable exchange rate on such date. The NAV and NAV per unit will be calculated on any day on which the Toronto Stock Exchange ("TSX") is open for trading ("Business Day").

Increase (decrease) in net assets attributable to holders of redeemable units per unit

"Increase (decrease) in net assets attributable to holders of redeemable units per unit" in the Statements of Comprehensive Income (Loss) represents the increase (decrease) in net assets attributable to holders of redeemable units, divided by the weighted average units outstanding for the financial period.

Critical accounting estimates and judgments

The preparation of financial statements requires management to use judgment in applying its accounting policies and to make estimates and assumptions about the future. The following discusses the most significant accounting judgments and estimates that the Fund has made in preparing the financial statements:

a) Fair value measurement of derivatives and securities not quoted in an active market

The Fund may hold financial instruments that are not quoted in active markets, including derivatives. Fair values of such instruments are determined using valuation techniques and may be determined using reputable pricing sources (such as pricing agencies) or indicative prices from market makers. Broker quotes as obtained from the pricing sources may be indicative and not executable or binding. Refer to Note 6 for further information about the fair value measurement of the Fund's financial instruments.

b) Classification and measurement of investments and derivatives under IFRS 9

In classifying and measuring financial instruments held by the Fund, the Manager is required to make significant judgments about the business model in which the portfolio of investments and derivatives is held. The Manager has determined that the Fund's business model is one in which its portfolio is managed, and performance evaluated on a fair value basis under IFRS 9.

4. REDEEMABLE UNITS

The authorized capital of the Fund consists of an unlimited number of transferable units of one class representing an equal, undivided interest in the net assets of the Fund. Except as provided in the Declaration of Trust, all units have equal rights and privileges. Each unit is entitled to one vote at all meetings of unitholders and is entitled to participate equally in any and all distributions made by the Fund. The units trade on the TSX under the symbol HGGG. As at June 30, 2022, the closing price of the units was \$22.08 per unit (December 31, 2021 - \$26.67).



Subscriptions and Redemptions

On any Business Day, a designated broker or underwriter may place a subscription or redemption order for an integral multiple of the prescribed number of units of the ETF.

If the subscription or redemption order is accepted, the ETF will issue or redeem units to/from the designated broker or underwriter generally by the second trading day after the date on which the subscription or redemption order is accepted. For each prescribed number of units issued or redeemed, a designated broker or underwriter must deliver or receive payment consisting of:

- (a) A basket of applicable securities and cash in an amount sufficient so that the value of the securities, and the cash received is equal to the NAV of the units issued or redeemed; or
- (b) Cash in the amount equal to the NAV of the units issued or redeemed.

On any trading day, unitholders may redeem units for cash or exchange units for baskets of securities and cash. Units redeemed for cash may be redeemed at a redemption price per unit equal to 95% of the closing price for the units on the TSX on the effective day of the redemption, subject to a maximum redemption price per unit equal to NAV. Units exchanged for baskets of securities will be exchanged at a price equal to the NAV of the units on the effective date of the exchange request, payable by delivery of baskets of securities and cash. The units will be redeemed in the exchange.

The following units were issued and/or redeemed during the period:

	Units outstanding
Total outstanding, January 1, 2021	300,000
Redeemable units issued	50,000
Redeemable units redeemed	(100,000)
Total outstanding as at June 30, 2021	250,000
Total outstanding as at January 1, 2022	225,000
Redeemable units issued	-
Redeemable units redeemed	(75,000)
Total outstanding as at June 30, 2022	150,000

The weighted average number of units outstanding during the period ended June 30, 2022 was 177,072 units (2021 – 238,950 units).

Distributions

The Fund is required to pay distributions in an amount not less than the amount necessary to ensure the Fund will not be liable for income taxes on realized capital gains, dividends and interest. A distribution, if any, will be paid at the end of the year and may be paid either in cash or in the form of reinvested units that are subsequently consolidated. If paid in the form of reinvested units there is no impact on NAV per unit, however such reinvested distributions increase the cost base of units held

5. RELATED PARTY TRANSACTIONS AND OTHER EXPENSES

Management fees

The Manager is responsible for managing the Fund's overall business and operations and provides key management personnel to the Fund. The Manager is entitled to a fee of 0.40% of the average daily NAV, plus applicable taxes, per annum of the Fund.

Operating expenses

The Fund is responsible for operating expenses relating to the carrying on of its business, including custodial services, interest, taxes, legal, audit fees, transfer agency services relating to the issue and redemption of units, and the cost of financial and other reports, costs and expenses for the Fund's Independent Review Committee ("IRC"), including fees and expenses of the IRC members and compliance with applicable laws, regulations and policies. The Manager pays for such expenses on behalf of the Fund, except for certain expenses such as interest, and is then reimbursed by the Fund.

Other expenses

The Manager will be reimbursed by the Fund for all reasonable costs, expenses and liabilities incurred by the Manager for performance of services on behalf of the Fund in connection with the discharge by the Manager of its duties hereunder. Such costs and expenses may include, without limitation: mailing and printing expenses for reports to unitholders and other unitholder communications; a reasonable allocation of salaries and benefits; and other administrative expenses and costs



incurred in connection with the Fund's continuous public offering and other obligations. These expenses are allocated by the Manager on a reasonable basis, across all the Harvest Portfolios Group Inc. funds, and series of each applicable fund. These expenses were \$925 for the period ended June 30, 2022 (2021 - \$1,910) and are included in the unitholder reporting costs on the Statements of Comprehensive Income (Loss).

Waivers and absorptions

At its sole discretion, the Manager may waive management fees or absorb expenses of the Fund. There were no management fee waivers for the period ended June 30, 2022 or 2021. The Manager absorbed \$76,059 of expenses of the Fund for the period ended June 30, 2022 (2021 - \$81,315). The Manager may cease doing so at any time without notice to unitholders.

6. FINANCIAL RISK MANAGEMENT

Investment activities of the Fund expose it to a variety of financial risks: credit risk, liquidity risk and market risk (including interest rate risk, other price risk and currency risk). The Manager seeks to minimize these risks by employing experienced portfolio managers that will manage the security portfolios of the Fund on a daily basis according to market events and the investment objectives of the Fund. To assist in managing risk, the Manager also maintains a governance structure that oversees the Fund's investment activities and monitors compliance with the Fund's stated investment strategy and securities regulations.

Other price risk

Other price risk is the risk that the fair value or future cash flows of a financial instrument will fluctuate because of changes in market prices. The value of securities in the Fund's portfolio may be affected by the stock market conditions rather than each company's performance. Developments in the market are affected by general economic and financial conditions. Political, social and environmental factors can also affect the value of any investment. The spread of the coronavirus has caused volatility in the global financial markets and impacted the global economy. Locally and globally restrictions have eased and appear to be less likely in the future however the lasting effects of the previous restrictions have impacted the economy with rising inflation and resulting rising interest rates. In addition to this, the war in Ukraine has further contributed to rising inflation and has added to the economic and financial markets instability. Both events have significantly impacted global economies and financial markets and there is uncertainty as to how long this will last or the impact on the financial performance of the Fund's investments and the Fund's future investments.

As at June 30, 2022, 98.8% (December 31, 2021 – 99.3%) of the Fund's net assets attributable to holders of redeemable units were traded on public stock exchanges. If equity prices on these exchanges had increased or decreased by 5%, as at period end, with all other factors remaining constant, net assets attributable to holders of redeemable units would have increased or decreased by approximately \$163,531 (December 31, 2021 - \$297,996).

In practice, the actual trading results may differ, and the difference could be material.

Currency risk

Currency risk is the risk that the value of investments denominated in currencies other than the functional currency of the Fund will fluctuate as a result of changes in foreign exchange rates. When a Fund buys an investment priced in a foreign currency and the exchange rate between the Canadian dollar and the foreign currency changes unfavorably, it could reduce the value of the Fund's investment.

The tables below summarize the Fund's net exposure to currency risk. Amounts shown are based on the carrying value of monetary and non-monetary net assets (including derivatives and the underlying principal (notional) amount of forward currency contracts, if any).

As at June 30, 2022		
Currency	Currency exposure (\$)*	As a % of net assets
Australian Dollar	434,416	13.1
Pound Sterling	350,687	10.6
U.S. Dollar	351,672	10.6
Total	1,136,775	34.3

^{*}In Canadian dollars



As at December 31, 2021		
Currency	Currency exposure (\$)*	As a % of net assets
Australian Dollar	916,313	15.3
Pound Sterling	590,009	9.8
U.S. Dollar	666,974	11.1
Total	2,173,296	36.2

^{*}In Canadian dollars

The non-monetary currency exposure was \$1,112,342 (December 31, 2021 - \$2,157,746) and the monetary currency exposure was \$24,433 (December 31, 2021 - \$15,550).

As at June 30, 2022, if the Canadian dollar had strengthened or weakened by 5% in relation to all foreign currencies, with all other variables held constant, the Fund's net assets attributable to holders of redeemable units would have decreased or increased, respectively, by approximately \$56,839 (December 31, 2021 - \$108,665) or 1.7% (December 31, 2021 - 1.8%) based on the net currency exposure. In practice, the actual results may differ from this sensitivity analysis and the difference could be material.

Interest rate risk

Interest rate risk arises from the possibility that changes in interest rates will affect future cash flows or fair value of financial instruments. Interest rate risk arises when the Fund invests in interest-bearing financial instruments. As at June 30, 2022 and December 31, 2021 the Fund did not hold any bonds or money market instruments; therefore, the Fund has no significant exposure to interest rate risk.

Liquidity risk

Liquidity risk is defined as the risk that a fund may not be able to settle or meet its obligations on time or at a reasonable price. The Fund is exposed to redemption of units as described in Note 4. Settlement of redemptions is primarily by delivery of securities and cash. In order to maintain sufficient liquidity, the Fund primarily invests in securities that are actively traded in public markets and can be readily disposed of to raise liquidity and therefore, the Fund is not exposed to any significant liquidity risk. In addition, the Fund retains sufficient cash and cash equivalent positions to maintain liquidity.

As at June 30, 2022 and December 31, 2021, all the Fund's financial liabilities had maturities of less than three months.

Credit risk

Credit risk is the risk that a counterparty to a financial instrument will fail to discharge an obligation or commitment that it has entered into with the Fund.

All transactions executed by the Fund in listed securities are settled/paid for upon delivery using approved brokers. The risk of default is considered minimal, as delivery of securities sold is only made once the broker has received payment. Payment is made on a purchase once the securities have been received by the broker. The trade will fail if either party fails to meet its obligation.

As at June 30, 2022 and December 31, 2021, the Fund did not have significant credit risk exposure. All cash held by the fund is held with a reputable and regulated financial institution.

Fair value of financial instruments

The Fund classifies fair value measurements within a hierarchy which gives the highest priority to unadjusted quoted prices in active markets for identical assets or liabilities (Level 1) and the lowest priority to unobservable inputs (Level 3). The three levels of the fair value hierarchy are:

Level 1: Quoted prices (unadjusted) in active markets for identical assets or liabilities that the entity can access at the measurement date;

Level 2: Inputs other than quoted prices included within Level 1 that are observable for the asset or liability, either directly (i.e. as prices) or indirectly (i.e. derived from prices); and

Level 3: Inputs for the asset or liability that are not based on observable market data.

The tables below summarize the fair value of the Fund's financial instruments using the following fair value hierarchy:

Transfers between levels of the fair value hierarchy are deemed to have occurred at the beginning of the reporting period.



Securities classification:

Investments at fair value as at June 30, 2022					
	Level 1 (\$)	Level 2 (\$)	Level 3 (\$)	Totals (\$)	
Financial Assets					
Equities					
Common Stock	3,270,619	-	-	3,270,619	
Total Financial Assets	3,270,619	-	-	3,270,619	

Investments at fair value as at December 31, 2021				
	Level 1 (\$)	Level 2 (\$)	Level 3 (\$)	Totals (\$)
Financial Assets				
Equities				
Common Stock	5,959,920	-	-	5,959,920
Total Financial Assets	5,959,920	-	-	5,959,920

There were no Level 3 securities held by the Fund as at June 30, 2022 and December 31, 2021 and there were no significant transfers between Level 1 and Level 2 for the period ended June 30, 2022 and 2021.

The value of the equities is based on quoted prices.

Concentration Risk

Concentration risk arises as a result of the concentration of exposures within the same category, whether it is geographical location, product type, industry, sector or counterparty type. The following is a summary of the Fund's concentration risk by country and industry in which the companies held in the portfolio operate.

Geography:

As at	June 30, 2022	December 31, 2021
	% of net assets	% of net assets
Canada	60.1	53.7
Australia	12.9	15.2
United States	10.3	11.0
Mexico	5.3	5.0
Brazil	5.1	5.2
United Kingdom	5.1	4.4
Cash and other assets and liabilities	1.2	0.7
Russia	-	4.8
Total	100.0	100.0

Market Segment:

As at	June 30, 2022	December 31, 2021
	% of net assets	% of net assets
Gold	88.5	94.3
Precious Metals & Minerals	10.3	5.0
Cash and other assets and liabilities	1.2	0.7
Total	100.0	100.0



7. TAXATION

The Fund qualifies as a mutual fund trust under the Income Tax Act (Canada). For tax purposes, the Fund has a December 15 year end. All the Fund's net income for tax purposes and sufficient net capital gains realized in any period are required to be distributed to unitholders such that no income tax is payable by the Fund. As a result, the Fund does not record income taxes. Since the Fund does not record income taxes, the tax benefit of capital and non-capital losses has not been reflected in the Statements of Financial Position as a deferred income tax asset. Capital losses may be carried forward indefinitely to reduce future realized capital gains. Non-capital losses may be carried forward for 20 years and applied against future taxable income.

As at the last taxation year end, the Fund had no capital or non-capital losses available to be carried forward for income tax purposes.

The Fund may incur withholding taxes imposed by certain countries on investment income and capital gains. Such income and gains are recorded on a gross basis and the related withholding taxes are shown as a separate expense in the Statements of Comprehensive Income (Loss).

As the Manager is a resident of Ontario, the expenses paid by the Fund generally include HST of 13%. HST is calculated using the residency of unitholders in the Fund as at specific times, rather than the physical location of the Manager. A blended rate refund is filed with the Canada Revenue Agency on behalf of the Fund, in arrears, using each province's HST rate or GST rate in the case of non-participating provinces.

8. SOFT DOLLAR COMMISSIONS

Brokerage commissions paid to certain brokers may, in addition to paying for the cost of brokerage services in respect of security transactions, also provide for the cost of investment research services provided to the investment manager. The value of such research services included in commissions paid to brokers for the period ended June 30, 2022 and 2021 amounted to \$nil.





Head Office

610 Chartwell Road, Suite 204 Oakville, Ontario L6J 4A5 Phone Number: 416.649.4541

Toll Free: 866.998.8298 Fax Number: 416.649.4542

Email: info@harvestportfolios.com

CAUTION REGARDING FORWARD-LOOKING STATEMENTS

expectations that are not historical facts but instead represent our beliefs regarding future events. By their nature, forward-looking statements require us to make assumptions and are subject to inherent risks and uncertainties. There is significant risk that predictions and other forward-looking statements will not prove to be accurate. We caution readers of this document not to place undue reliance on our forward-looking statements as a number of factors could cause actual future results, conditions, actions or events to differ materially from the targets, expectations, estimates or intentions expressed or implied in the forward-looking statements. Actual results may differ materially from management expectations as projected in such forward-looking statements for a variety of reasons, including but not limited to market and general economic conditions, interest rates, regulatory and statutory developments, the effects of competition in the geographic and business areas in which the Fund may invest and the risks detailed from time to time in the Fund's prospectus or offering memorandum. We caution that the foregoing list of factors is not exhaustive and that when relying on forward-looking statements to make decisions with respect to investing in the Fund, investors and others should carefully consider these factors, as well as other uncertainties and potential events, and the inherent uncertainty of forward-looking statements. Due to the potential impact of these factors,

the Fund does not undertake, and specifically disclaims, any intention or obligation to update or revise any forward-looking statements,

This document may contain forward-looking statements relating to anticipated future events, results, circumstances, performance or



whether as a result of new information, future events or otherwise, unless required by applicable law.